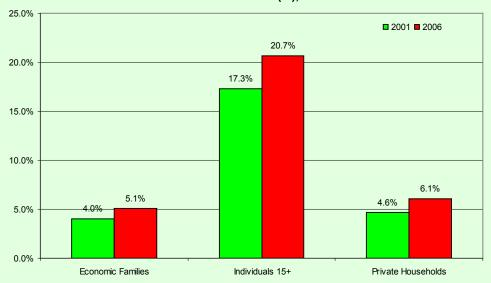
2006 Bridle Path-Sunnybrook-York Mills (41)

Social Profile #4 - Neighbourhoods

Income & Poverty

Renter/Owner Characteristics						
	Number	%				
Average gross rent \$	1,236					
Renter spending 30-99% of income ¹	10	7.7				
Owner payments 30-99% of income ²	215	12.3				
Average value of dwelling \$	1,491,568					
Average owner major payments \$	2,252					



Incidence of Low Income (%), 2001-2006

Income Distribution by Groups 2005								
Category	Census Family	% of Census Families	Private Household	% of Priv. Hshlds	1-person Private Household	% of 1-person Priv. Hshlds.		
Under \$10,000	40	1.9%	60	2.5%	20	5.7%		
\$10,000 - \$19,999	10	0.5%	30	1.2%	25	7.1%		
\$20,000 - \$29,999	25	1.2%	25	1.0%	0	0.0%		
\$30,000 - \$39,999	30	1.4%	30	1.2%	0	0.0%		
\$40,000 - \$ 49,999	65	3.1%	55	2.3%	0	0.0%		
\$50,000 - \$59,999	25	1.2%	45	1.9%	25	7.1%		
\$60,000 - \$69,999	50	2.4%	100	4.1%	50	14.3%		
\$70,000 - \$79,999	30	1.4%	40	1.6%	10	2.9%		
\$80,000 - \$89,999	35	1.7%	85	3.5%	45	12.9%		
\$90,000 - \$99,999	45	2.2%	65	2.7%	10	2.9%		
\$100,000 and over	1,715	82.9%	1,895	78.0%	165	47.1%		
Total	2,070	100.0%	2,430	100.0%	350	100.0%		
Average income - \$	657,613		602,301		117,488			
Median income - \$	267,929		208,312		78,667			

Prepared by the Social Policy Analysis & Research section in the Social Development, Finance and Administration Division.

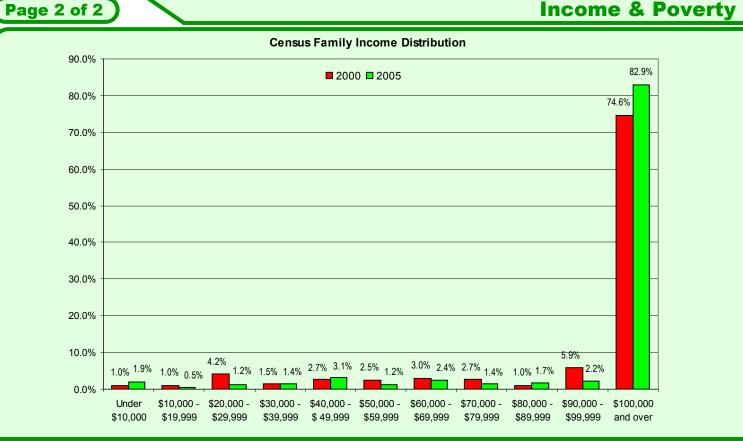
Page 1 of 2

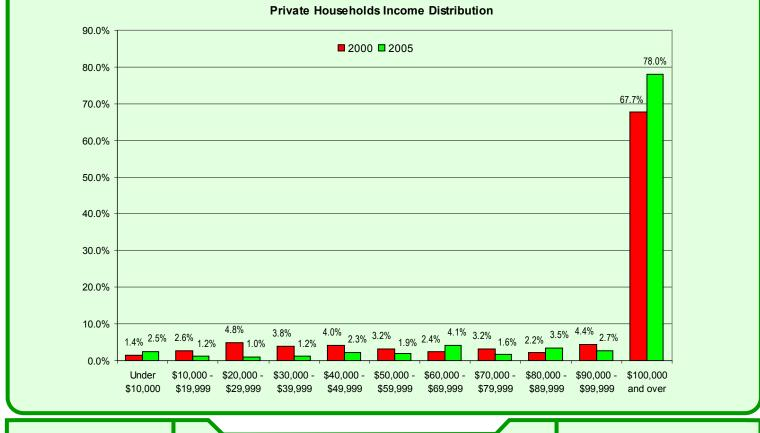
M TORONTO

Source: Statistics Canada, Census 2006 & Census 2001 © 2008 Copyright City of Toronto. All Rights Reserved. Date of Publication: December 2008 Contact: spar@toronto.ca

06 Bridle Path-Sunnybrook-York Mills (41) **Social Profile #4 - Neighbourhoods**

Income & Poverty





Prepared by the Social Policy Analysis & Research section in the Social Development, Finance and Administration Division.

RONTO

Source: Statistics Canada, Census 2006 & Census 2001 © 2008 Copyright City of Toronto. All Rights Reserved. Date of Publication: December 2008 Contact: spar@toronto.ca