Electricity Infrastructure and Economic Development in Toronto

City of Toronto
Economic Development Committee

October 16, 2012

Anthony Haines
President & CEO
Toronto Hydro Corporation



Toronto Hydro at a Glance

Over 100 years of service history

One of the largest distribution utilities in Canada

Approx. 712,000 customers

Peak load of 5,000 MW

18% of Provincial demand

\$2.2 billion in assets

\$2.8 billion revenues

1,500 employees







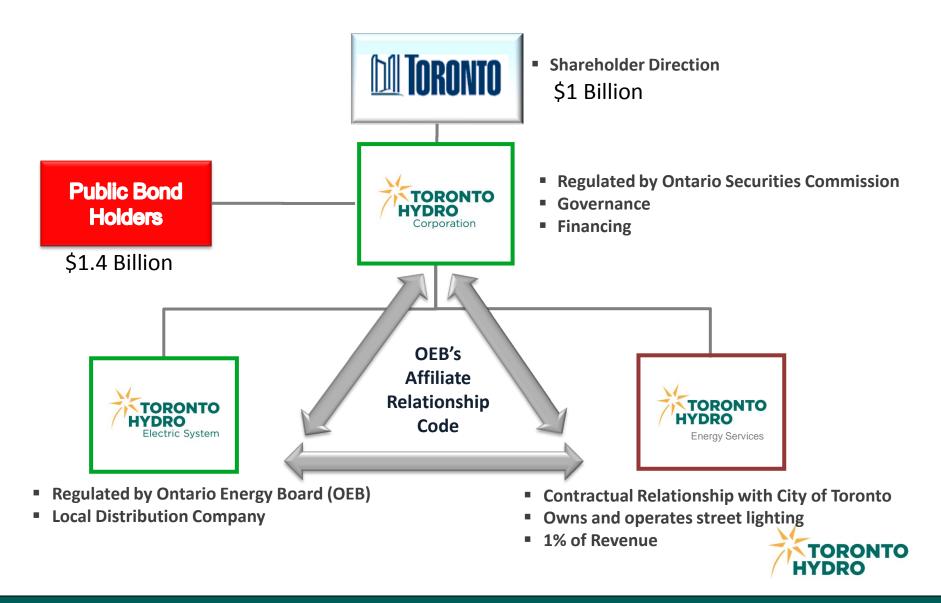








Corporate Structure



Toronto Hydro and Economic Development

Toronto Hydro supports the City's ambitious economic development strategy through four key functions:

1. Power Supply and Grid Management: supply current customers, connect new load, plan for future supply needs;

- 2. Rates: balance ratepayer costs with need for investment in the grid;
- 3. Customer Care and Key Account Management Services: provide enhanced energy management services to commercial, institutional, and industrial customers
- **4. Community Builder:** significant contributor to city's economic growth.



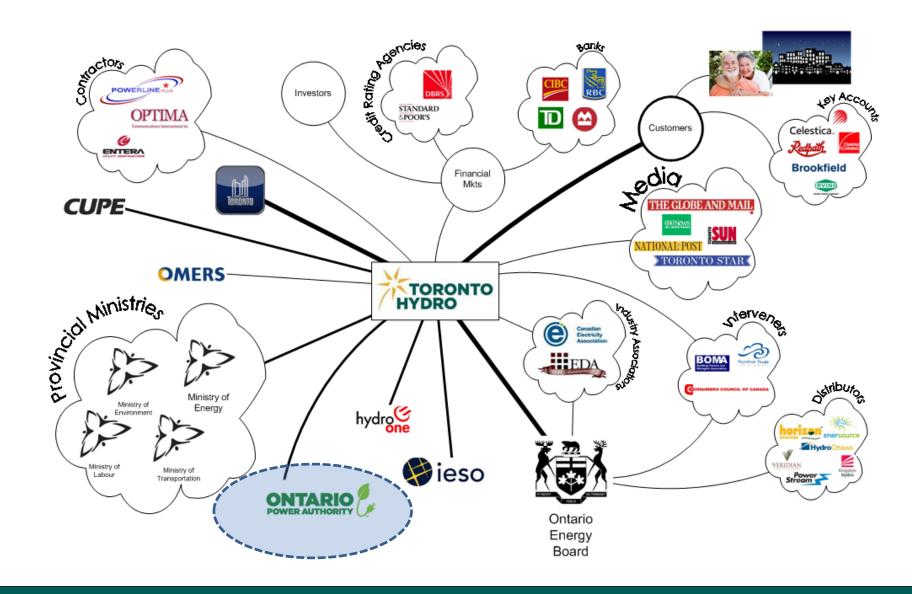
Toronto Hydro and Economic Development

Toronto Hydro supports the City's ambitious economic development strategy through four key functions:

- 1. Power Supply and Grid Management: supply current customers, connect new load, plan for future supply needs;
- 2. Rates: balance ratepayer costs with need for investment in the grid;
- 3. Customer Care and Key Account Management Services: provide enhanced energy management services to commercial, institutional, and industrial customers
- **4. Community Builder**: significant contributor to city's economic growth.



Complexity in Stakeholder Mgmt



Power Supply and Grid Management Grid Management: Securing Future Electricity Supply

City	Population*	Supply Points	
Vancouver	603,502	9	
Los Angeles	3,792,621	8	
London	7,825,200	7	
Chicago	2,707,120	5	
New York	8,175,133	4	
Toronto	2,615,060	2	

^{*} Source: www.citypopulation.de/cities.html

Power Supply and Grid Management Toronto Regional Plan

The Ontario Power Authority (OPA), in collaboration with Toronto Hydro, Hydro One and the Independent Electricity System Operator, is in the process of developing the Toronto Regional Electricity Plan.

25-year horizon

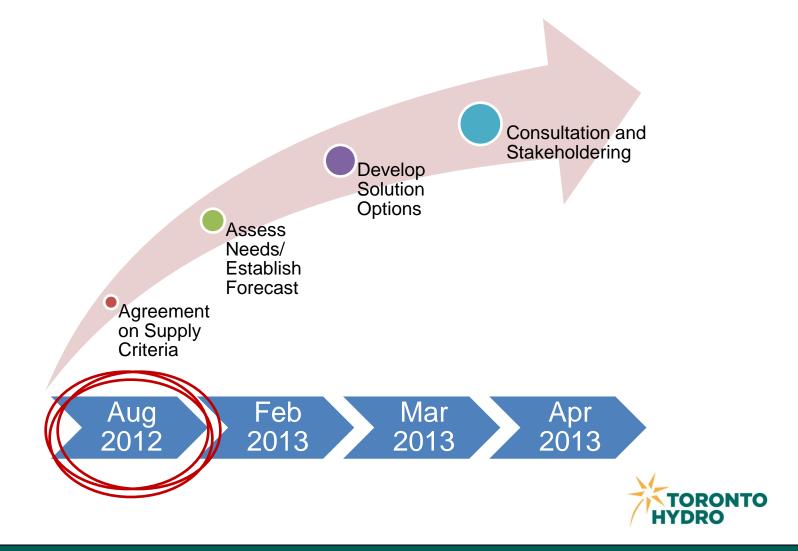
- Emphasis on requirements for the first seven years (near-term)
- Options for the next seven to twelve years (mid-term)
- 25-year long-term

The plan focuses on the City of Toronto's long-term security of supply and analyzes options including, **transmission**, **DG**, **conservation**, **demand response**, etc.

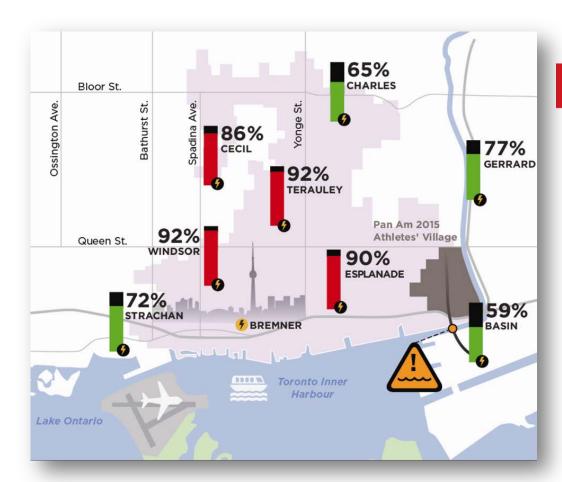
Toronto Hydro is working in partnership with the City (through the Toronto Environment Office) to develop a stakeholder consultation plan (meeting planned for first week of November) and to ensure the City and Toronto Hydro advocate from a shared position.



Power Supply and Grid Management Toronto Regional Plan Timeline



Power Supply and Grid Management



THE GLOBE AND MAIL **

Can your neighbourhood survive Toronto's condo boom?

STUART A. THOMPSON

The Globe and Mail Published Friday, Oct. 12 2012, 8:08 PM EDT Last updated Friday, Oct. 12 2012, 8:17 PM EDT



Grid Management Load Intensification

















Approximate # Highrises Under Construction*

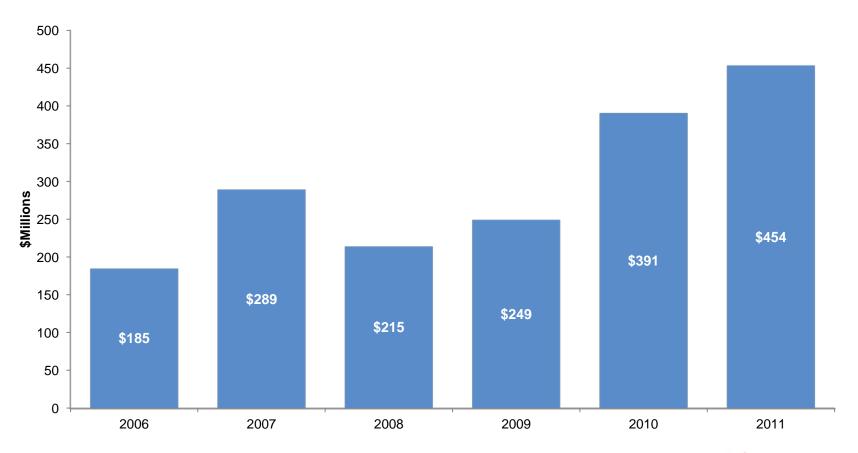
1	Toronto	189
2	Mexico City	88
3	New York City	82
4	Chicago	24
5	Houston	22

- 58% increase in connection requests since 2009
- Impact of electric vehicle charging on local distribution systems



^{*} Source: Emporis, June 1, 2012

Power Supply and Grid Management State of Good Repair - Capital Investment





Power Supply and Grid Management

OEB: Renewed Regulatory Framework for Electricity

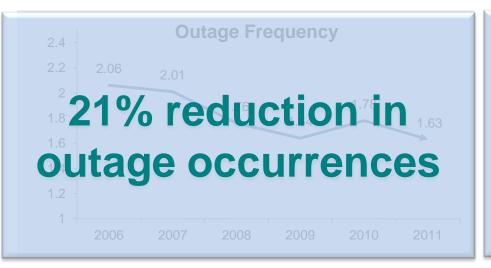
"The Custom IR rate setting option is intended to be customized to fit individual distributor circumstances. The custom method will be most appropriate for distributors with large multi-year investment commitments over a five year period or more. Rate setting under the Custom IR method will be informed by a distributor's individual application including forecasted expenditures, inflation and productivity"

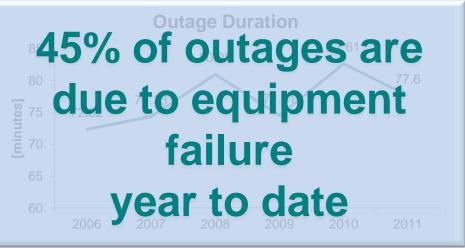
Rosemarie T. Leclair CEO - OEB





Grid Management Infrastructure Challenges



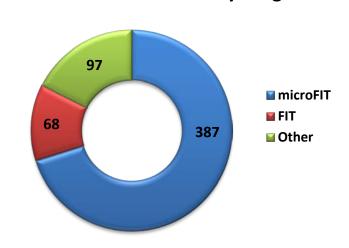




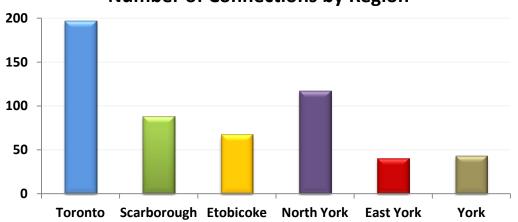


Grid Management Distributed Generation in Toronto

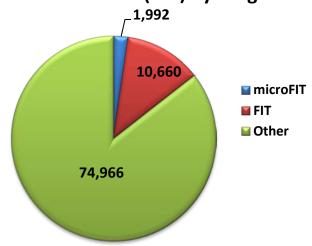
Number of Connections by Program



Number of Connections by Region



Total Generation (kW) by Program



- Total Number of Projects = 552
- Total Connected DG = 87.6 MW

Legend

- microFIT: ≤10 KW
- FIT: >10 kW ≤ 10 MW
- Other: Gas co-gen, diesel back-up systems, and fuel cell



Toronto Hydro and Economic Development

Toronto Hydro supports the City's ambitious economic development strategy through four key functions:

- 1. Power Supply and Grid Management: supply current customers, connect new load, plan for future supply needs;
- 2. Rates:
 balance ratepayer costs with need for investment in the grid;
- 3. Customer Care and Key Account Management Services: provide enhanced energy management services to commercial, institutional, and industrial customers
- **4. Community Builder:** significant contributor to city's economic growth.



Rates

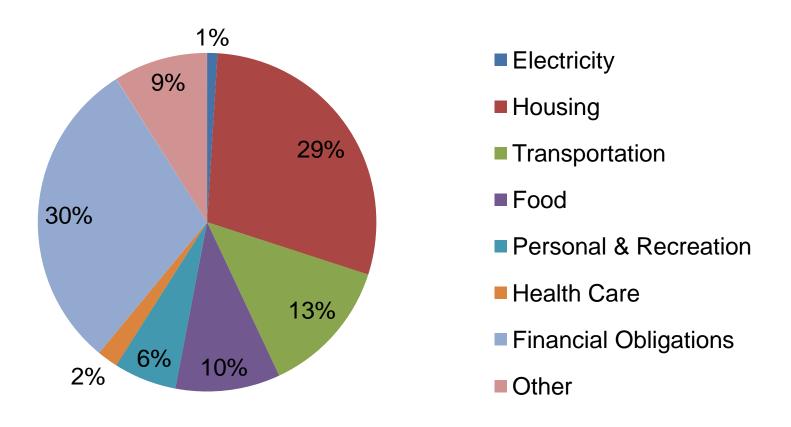
Residential Electricity Rates in Toronto Compared with Other Cities

City	Average Monthly Bill (\$US)	Country			
Toronto	100.0	*			
Rome	114.1				
Zurich	171.6	+			
Hong Kong	193.1	*			
Barcelona	212.5				
London	221.5				
New York	225.0				
Helsinki	250.0	-			
Tokyo	326.0				
Paris	351.3				



Source: Economist Intelligence Unit, 2010

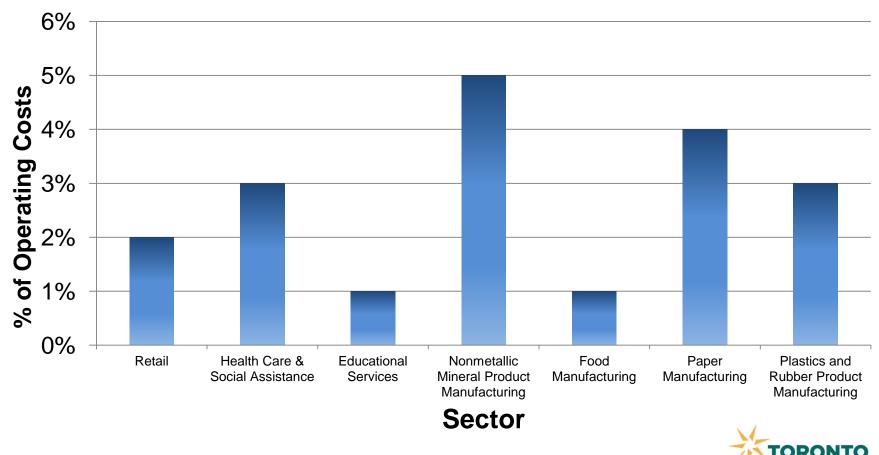
Rates Electricity Relative to Overall Household Spending





Rates

Electricity Relative to Overall Operating Costs in Commercial and Industrial Sector

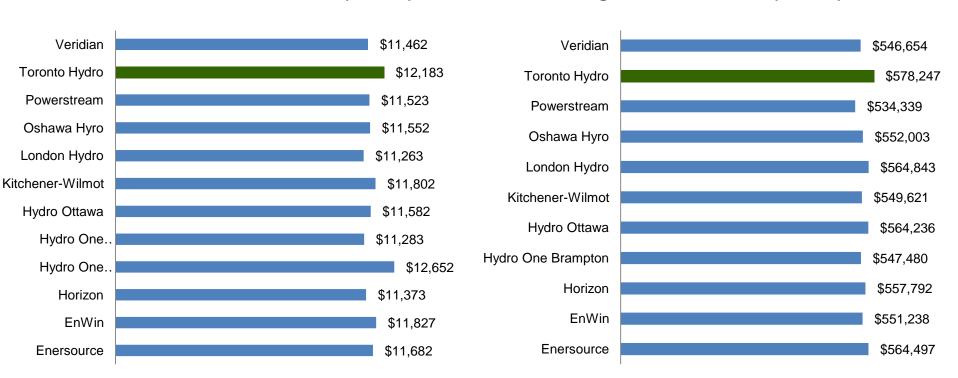


Source: U.S. Census Bureau, Sector 31: Manufacturing: Summary Series: General Summary: Detailed Statistics by Subsectors and Industries: 2007

Rates Toronto Hydro Compared with Other Jurisdictions

Commercial Rate Class 50 KW> (250kW)

Large User Rate Class (10 MW)





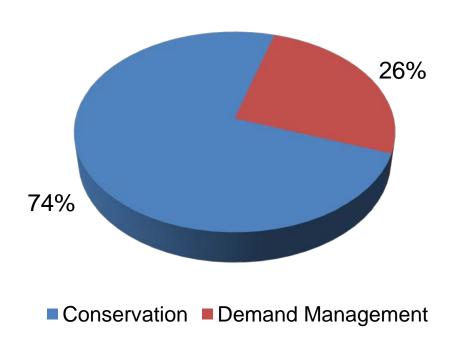
Rates

Conservation and Demand Management (CDM)



- CDM is a good investment and helps to offset rate increases and maintain competitiveness
- CDM projects typically produce annual electricity cost savings of 5-15%
- CDM incentive typically offset an average of 40% of project cost

Toronto Hydro's CDM Strategy





Rates Historical Bill

Distribution Bill -- Residential (800 kWh/Month)

								Compound Annual
	2005	2006	2007	2008	2009	2010	2011	Average
Distribution	29.72	27.31	27.64	27.98	28.32	30.39	29.50	-0.12%
Transmission	8.63	8.47	8.47	8.22	8.72	9.94	10.09	2.64%
Regulated Charges	11.00	11.00	11.00	11.00	11.25	11.55	11.25	0.37%
Commodity	41.50	45.65	41.50	46.48	53.62	57.77	66.57	8.19%
GST/HST	6.36	5.55	5.32	4.68	5.10	14.26	15.26	15.71%
Total Bill before OCEB	\$97.21	\$97.97	\$93.92	\$98.36	\$107.00	\$123.92	\$132.67	5.32%
Ontario Clean Energy Benefit							\$13.27	
Net Total Bill	\$97.21	\$97.97	\$93.92	\$98.36	\$107.00	\$123.92	\$119.41	3.49%



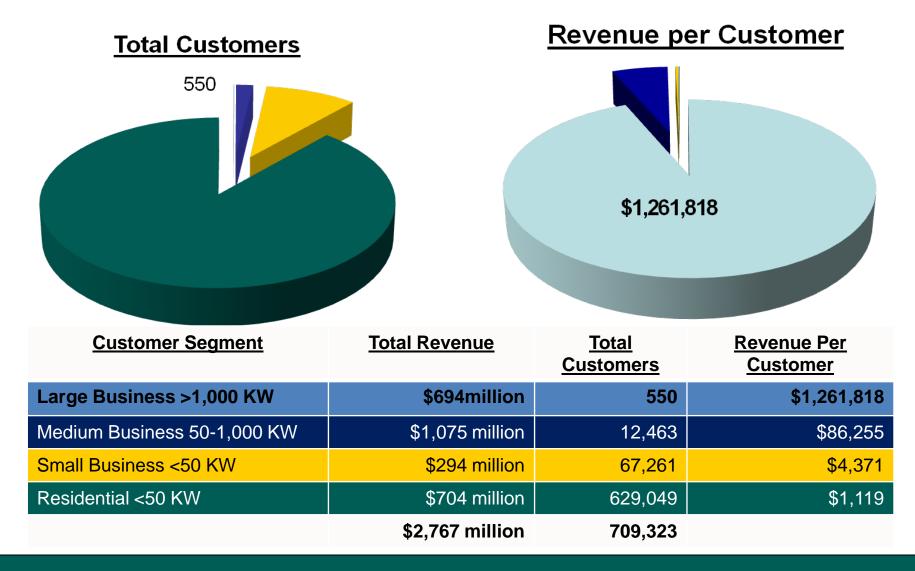
Toronto Hydro and Economic Development

Toronto Hydro supports the City's ambitious economic development strategy through four key functions:

- 1. Power Supply and Grid Management: supply current customers, connect new load, plan for future supply needs;
- 2. Rates: balance ratepayer costs with need for investment in the grid;
- 3. Customer Care and Key Account Management Services: provide enhanced energy management services to commercial, institutional, and industrial customers
- **4. Community Builder:** significant contributor to city's economic growth.



Key Account Management Services Customer Profile



Key Account Management Services Customer Care

Residential

- Well trained Customer Service Agents during business hours
- First call resolution and service quality performance management
- Outage management services Report an outage and on-line outage mapping
- Access to TOU data and on-line tools to manage energy consumption, transactions and accounts.
- CDM programs to help lower consumption and costs
- On-line energy calculators and mobile applications

Commercial and Industrial

- Specialized Customer Service Agents extended business hours
- Dedicated Key Account Managers offering a single point of contact for all account-related issues
- Enhanced outage management services (24/7 access to key account staff)
- Access to interval data and energy management on-line tools
- CDM programs to help lower consumption, costs and increase competitiveness
- Embedded Energy Managers offering expertise to help identify and implement saving opportunities

Toronto Hydro and Economic Development

Toronto Hydro supports the City's ambitious economic development strategy through four key functions:

- 1. Power Supply and Grid Management: supply current customers, connect new load, plan for future supply needs;
- 2. Rates: balance ratepayer costs with need for investment in the grid;
- 3. Customer Care and Key Account Management Services: provide enhanced energy management services to commercial, institutional, and industrial customers
- **4. Community Builder**: significant contributor to city's economic growth.



Community Builder

500 Jobs

Creation of approximately 5,000 direct & indirect person-years of employment in Ontario from 2011

\$50 Million

Average annual dividend paid to the City of Toronto

438k tons CO₂

Contributed to the Green Energy Act and the City's Climate Change Plan to phase out coal plants by 2014

Thank You



Disclaimer

The information in these materials is based on information currently available to Toronto Hydro Corporation and its affiliates (together hereinafter referred to as "Toronto Hydro"), and is provided for information purposes only. Toronto Hydro does not warrant the accuracy, reliability, completeness or timeliness of the information and undertakes no obligation to revise or update these materials. Toronto Hydro (including its directors, officers, employees, agents and subcontractors) hereby waives any and all liability for damages of whatever kind and nature which may occur or be suffered as a result of the use of these materials or reliance on the information therein. These materials may also contain forward-looking information within the meaning of applicable securities laws in Canada ("Forward-Looking Information"). The purpose of the Forward-Looking Information is to provide Toronto Hydro's expectations about future results of operations, performance, business prospects and opportunities and may not be appropriate for other purposes. All Forward-Looking Information is given pursuant to the "safe harbour" provisions of applicable Canadian securities legislation. The words "anticipates", "believes", "budgets", "could", "estimates", "expects", "forecasts", "intends", "may", "might", "plans", "projects", "schedule", "should", "will", "would" and similar expressions are often intended to identify Forward-Looking Information, although not all Forward-Looking Information contains these identifying words. The Forward-Looking Information reflects the current beliefs of, and is based on information currently available to, Toronto Hydro's management. The Forward-Looking Information in these materials includes, but is not limited to, statements regarding Toronto Hydro's future results of operations, performance, business prospects and opportunities. The statements that make up the Forward-Looking Information are based on assumptions that include, but are not limited to, the future course of the economy and financial markets, the receipt of applicable regulatory approvals and requested rate orders, the receipt of favourable judgments, the level of interest rates, Toronto Hydro's ability to borrow, and the fair market value of Toronto Hydro's investments. The Forward-Looking Information is subject to risks, uncertainties and other factors that could cause actual results to differ materially from historical results or results anticipated by the Forward-Looking Information. The factors which could cause results or events to differ from current expectations include, but are not limited to, the timing and amount of future cash flows generated by Toronto Hydro's investments, market liquidity and the quality of the underlying assets and financial instruments, the timing and extent of changes in prevailing interest rates, inflation levels, legislative, judicial and regulatory developments that could affect revenues, and the results of borrowing efforts. Toronto Hydro cautions that this list of factors is not exclusive. All Forward-Looking Information in these materials is qualified in its entirety by the above cautionary statements and, except as required by law, Toronto Hydro undertakes no obligation to revise or update any Forward-Looking Information as a result of new information, future events or otherwise after the date hereof.