Presentation to Audit Committee October 23, 2015

Beverly Romeo-Beehler Auditor General

Auditor General's Office 2016 Operating Budget Request and 2016 Audit Work Plan



Mandate of the Auditor General

The Auditor General is responsible for assisting City Council in holding itself and city administrators accountable for:

- the *quality of stewardship over public funds* and for
- the *achievement of value for money* in city operations

s.178(1) COTA

Three Lines of Business

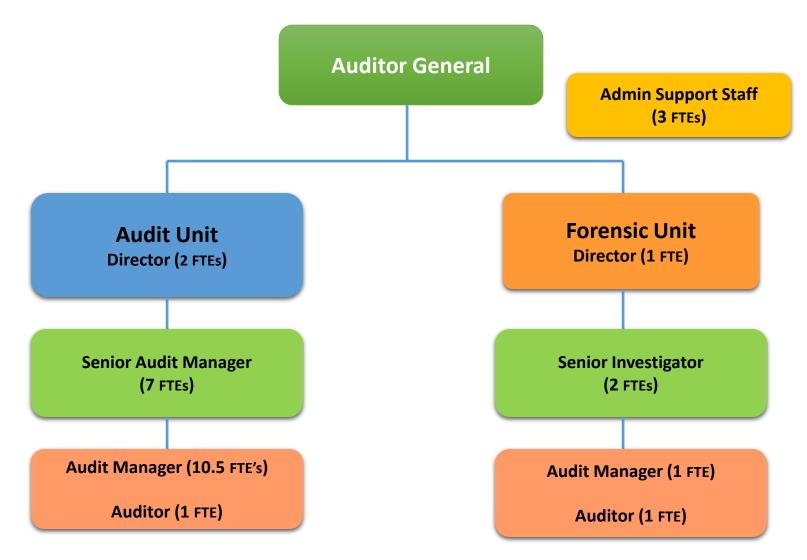
Performance audits of programs, operations & information technology.

Audits of financial controls & compliance with regulations & policies.



External Financial Statement Audit Contract Management

AG Office Organization Chart 29.5 FTEs



Key Messages

- 1. Results
- 2. Budget Request
- 3. Opportunities

Results: 2015 Reports

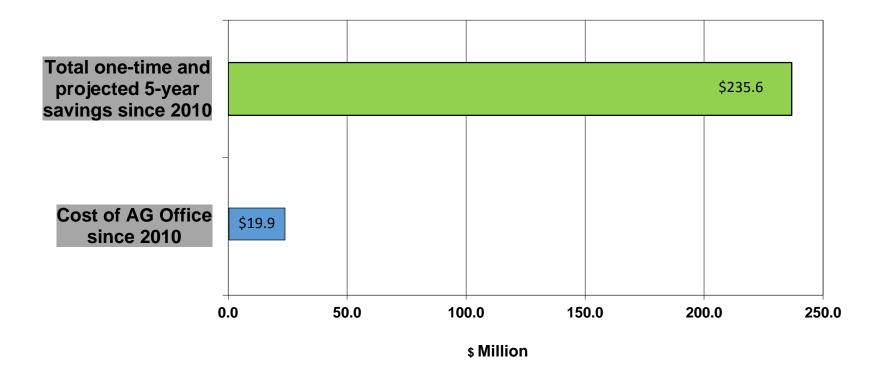
• 16 Audit Reports

- Examples include:
 - Toronto Transit Commission Non-Revenue Vehicles Fuel Card Controls
 - Improving the Administration of City Training Programs
 - Improving Property Tax Assessment and Payment in Lieu of Taxes
 - Maximizing Value from the Learning Management System
 - Management of the City's Long Term Disability Benefits Phase One
 - Toronto Parking Authority Phase 1: Audit of Real Estate Activities
 - Implementing an Integrated City-wide Risk Management Framework
 - Operational Review of Invest Toronto

• 8 Other Reports

- Examples Include:
 - Risk Assessment
 - Fraud & Waste Hotline
 - Annual Work Plan
 - Annual Recommendation Follow-up Reports
 - AGO Benefits Report
 - Continuous Controls Monitoring Reports

Return on Investment: 2010-2014



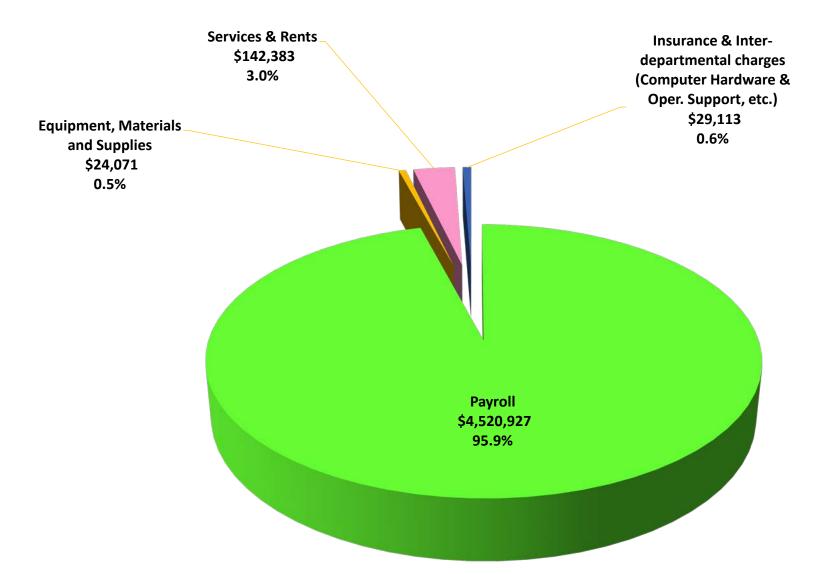
For every \$1 invested the return is \$11.80

Average \$47 million/year

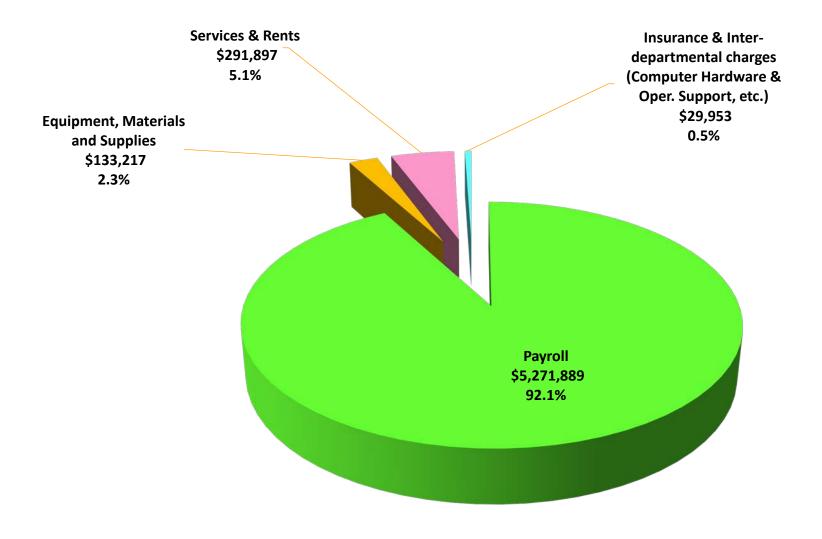
Operating Budget Request

	2016 Budget Request (\$000s)	2015 Council Approved Budget (\$000s)	Difference 2016 over 2015 (\$000)	Percent (%) Change
Salaries	4,204.8	3,634.2	570.6	15.7
Benefits	1,067.0	926.3	140.7	15.2
Gapping	0.0	(39.5)	39.5	100.0
Sub Total	5,271.8	4,521.0	750.8	16.6
Services, Materials, Supplies & Other	455.1	195.6	259.5	132.6
Total	\$5,726.9	\$4,717.3	\$1,009.6	21.4%

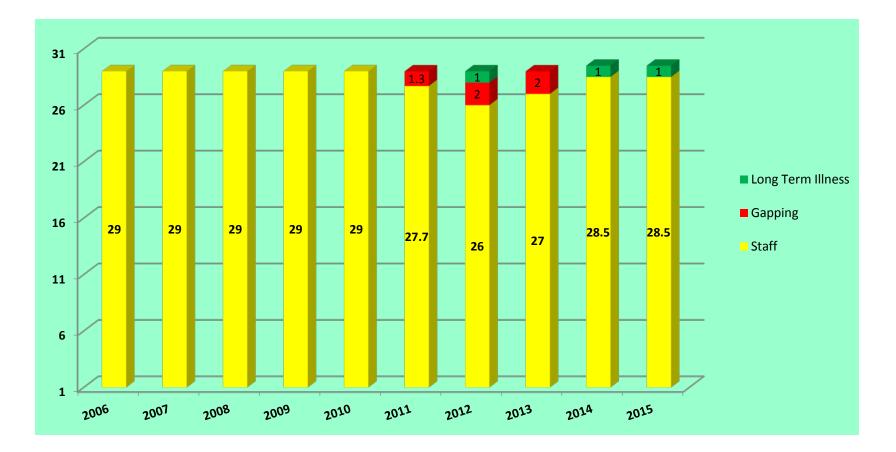
2015 Budget Gross Expenditure By Category



2016 Gross Expenditure By Category Budget Request

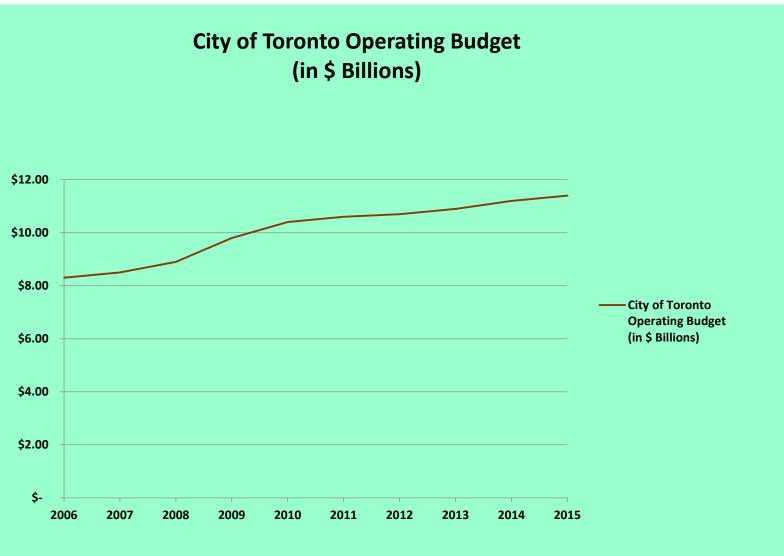


Approved Positions 2006 to 2015



0.5 position increase

City of Toronto Operating Budget 2006 to 2015

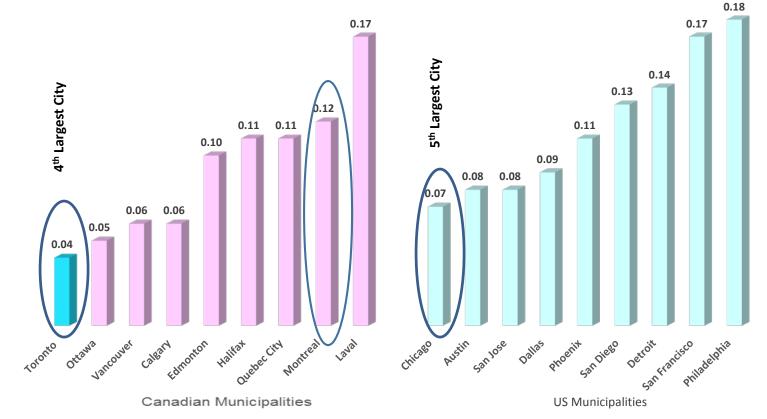


2006 to 2015 Increase 37%

Benchmarking of Audit Costs

	2015 Municipal Budget (in \$000s) \$	2015 Audit Costs (in \$000s) \$	Audit Costs as a % of Municipal Budget %	
	Canadian Juris	dictions		1
Toronto	11,435,335	4,717	0.04	4 th largest City
Ottawa	3,388,018	1,751	0.05	
Vancouver	1,223,395	740	0.06	
Calgary	4,045,295	2,324	0.06	
Edmonton	2,362,761	2,274	0.10	
Halifax	869,200	965	0.11	
Quebec City	1,365,700	1,443	0.11	
Montreal	4,882,580	6,020	0.12	
Laval	785,200	1,320	0.17	
	U.S. Jurisdic	tions		
Chicago	8,896,000	5,945	0.07	5 th Largest City
Austin	3,493,973	2,759	0.08	
San Jose	3,010,365	2,413	0.08	
Dallas	2,257,503	2,844	0.09	
Phoenix	3,532,100	4,033	0.11	
San Diego	2,697,298	3,575	0.13	
Detroit	2,413,545	3,468	0.14	
San Francisco	7,929,878	13,570	0.17	
Philadelphia	4,524,565	8,072	0.18	

Audit Budget as a Percentage of Municipal Budget - 2015



Percentage

Sample of new 2016 Projects being considered

- Management of Funds Provided for Affordable Housing Programs
- Operational Review of City-Wide **Data Centre Facilities**
- Toronto Transit Commission Review of Procurement Processes
- Toronto Police Level 3 and Level 4 Searches of Persons
- TCHC Review of Redevelopment/Revitalization of TCHC Communities
- Phase Two: Management of City's Long Term Disability (LTD) Benefits
- Information Technology Major Infrastructure and Other Projects
- Audit of **Shared Services**
- Review of **Business License Issuance and Permit Enforcement**

Projects Deferred until 2019 or Later

- Toronto Transit Commission Reviews of major TTC operating units
- Audit of the state of good repair of City facilities City divisions, agencies and corporations
- TCHC Review of Client Care, dispatch and vendor management
- Review of the administration of the hostel system in providing shelter and care services
- Use of Information Technology Professional Services by the City
- Audit of the City's preparedness for major emergencies and disaster
- Governance and accountability framework over agencies and corporations
- Specific Significant Capital Projects in Various City Divisions and Agencies and Corporations (depending on the risk assessment, may perform audit of 3-4 projects).



Opportunity **Value Proposition**



	4.5 Positions	6.5 Positions	
	• 3 - 4 additional projects or Forensic audits	• 6 additional projects or Forensic audits	
ation	Conservatively, return on investment \$5:1	Conservatively, return on investment \$5:1	party
Telecommunication Telecommunication FERESO 500,000	 2016 Part year budget \$474K 	 2016 Part year budget \$638K 	Third Party Administration
Telecolinges	 2017 Annualized impact \$157K 	2017 Annualized impact \$212K	Admm Fee fuction construction contracts contracts \$1,200,000
W. GOT	• Full year impact \$631K	• Full year impact \$850K	\$1,200,°

17

Recap

- Adding value
- Budget

✓ Stable Operating Budget Request 2016

 Opportunity to increase value and increase audit assurance