Toronto 2017 BUDGET

1. 2016 Performance

Toronto Paramedic Services

2017 2026 CAPITAL BUDGET AND PLAN OVERVIEW

Toronto Paramedic Services (PS) provides 24-hour emergency prehospital and out-of-hospital medical care and transportation to individuals experiencing injury or illness through integrating mobile, paramedic based health care.

Toronto Paramedic Services operates out of 48 locations including 5 service district centres, and the Toronto Paramedic Services' headquarters that have a total area of just over 316,566 sq. ft. and an estimated replacement value of \$139.092 million.

The 10-Year Capital Plan is balanced and advances Toronto Paramedic Services' objectives of improving Service delivery by investing in multi-function stations for efficient staff deployment and asset management while maintaining the current inventory of medical and mobile data equipment in a state of good repair.

CONTENTS

_		
Οv	erv	'iew

1: Preliminary 10-Year Capital Plan	<u>5</u>
2: Issues for Discussion	<u>17</u>

CAPITAL BUDGET NOTES

<u>23</u>

Appendices:

2.	Preliminary 10-Year Capital Pla	n
	Summary	24

3.	2017 Preliminary Capital Budget	,
	2018-2026 Preliminary	
	Capital Plan	<u>25</u>

4.	2017 Cash Flow & Future Year	
	Commitments	26

5.	2017 Capital Projects	with	Financing
	Detail		27

6.	2017 Reserve / Reserve Fund	
	Review	28

CONTACTS

Program:

Paul Raftis

Chief and General Manager Tel: (416) 397-9240

Email: paul.raftis@toronto.ca

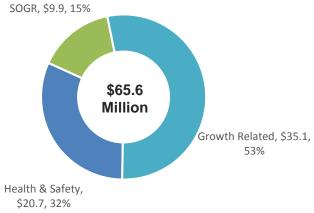
Corporate:

Ritu Sadana

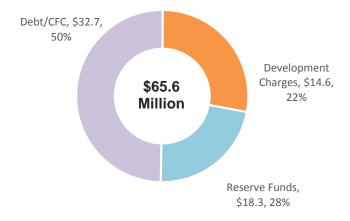
Manager, Financial Planning Tel: (416) 395-6449

E-Mail: ritu.sadana@toronto.ca

Capital Spending and Financing 2017-2026 Capital Budget and Plan By Project Category



By Funding Source



Where the money goes:

The 2017–2026 Preliminary Capital Budget and Plan totalling \$65.617 million provides funding for:

- State of Good Repair (SOGR) projects for the annual replacement of mobile data communications hardware and software, ambulance radios, the dispatch console system, and medical equipment.
- Health and Safety projects for the purchase of 220 power stretchers and the lifecycle replacement of portable radios, cardiac monitor defibrillators and automatic external defibrillators (AEDs).
- Growth related projects which enable the construction of 3 multi-function station projects, the purchase of additional ambulances, and a paramedic infrastructure study to evaluate operating efficiencies and cost savings associated with the multi-function station service delivery model.

Where the money comes from:

The Preliminary 10-Year Capital Plan requires:

- New debt funding of \$32.686 million comprising 49.8% of total funding which meets the debt guideline over the 10-year planning period.
- Development Charge funding of \$14.636 million or 22.3% based on the portion of projects that are eligible.
- Reserve Funding of \$18.295 million or 27.9% will be provided from the Equipment Reserve Fund.

State of Good Repair Backlog

The 10-Year Capital Plan does not include funding to address the state of good repair (SOGR) backlog for Toronto Paramedic Services' facilities. Asset management capital funding for existing ambulance stations and buildings was transferred to Facilities Management & Real Estate (FM&RE) in 2010 to ensure that consistency in maintenance standards are applied to all City facilities.

There is no state of good repair backlog for the replacement of equipment used by paramedics as these are replaced according to the Program's Equipment Replacement schedule in order to maintain regulatory compliance with the Ministry of Health and Long Term Care ensuring service continuity, staff and patient safety.

Our Key Issues & Priority Actions

Increase in Service Demand driven by aging and growing population results in the need for infrastructure growth. Toronto Paramedic Services' long term plan envisions building larger stations that will serve as central deployment points for more efficient use of City land/assets and more effective use of paramedic resources.

- ✓ The 10-year Capital Plan includes \$30.360 million in funding for 3 Multi-Function Station projects and Ambulance Posts as part of PS' modernization of its service delivery model.
- ✓ Funding of \$0.150 million is also included to continue with the Infrastructure Study to review existing station facilities to optimize the location of new stations and posts.

Ensure the Health & Safety of Paramedics by improving equipment such as power stretchers to help reduce musculoskeletal injuries for paramedics, thereby reducing lost time due to lift related injuries.

√ The 10-year Capital Plan provides \$14.750 million in funding for the purchase of 220 power stretchers over the 10-Year plan.

2017 Capital Budget Highlights

The 2017 Preliminary Capital Budget for Toronto Paramedic Services of \$11.680 million, excluding carry forward funding, will:

- ➤ Deliver 18 new ambulances to meet the increased demand for Paramedic Services (\$1.260 million)
- Address the health and safety of paramedics and patients by purchasing new and improved power stretchers (\$6.350 million) and replacement of public access defibrillators (\$0.140 million) and portable radios (\$0.500 million).
- Continue with annual Mobile Data Terminal (MDT) maintenance activities of mobile data equipment installed in ambulances (\$0.300 million).
- ➤ Initiate preparation and design of the Multi-Function Station #2 at 330 Progress Avenue (\$0.600 million).
- Complete the construction of North-West Multi-Function Station project (\$1.000 million).

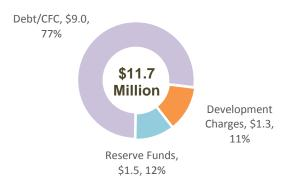




2017 Capital Budget By Project Category



By Funding Source



Actions for Consideration

Approval of the 2017 Preliminary Capital Budget as presented in these notes requires that:

- City Council approve the 2017 Preliminary Capital Budget for Toronto Paramedic Services with a total project cost of \$5.880 million, and 2017 cash flow of \$14.812 million and future year commitments of \$1.350 million comprised of the following:
 - a) New Cash Flow Funds for:
 - 7 new / change in scope sub-projects with a 2017 total project cost of \$5.880 million that requires cash flow of \$4.530 million in 2017 and future year cash flow commitments of \$1.350 million for 2018;
 - ii. 5 previously approved sub-projects with a 2017 cash flow of \$7.150 million;
 - b) 2016 approved cash flow for 8 previously approved sub-projects with carry forward funding from 2016 into 2017 totalling \$3.132 million.
- City Council approve the 2018 2026 Preliminary Capital Plan for Toronto Paramedic Services totalling \$52.587 million in project estimates, comprised of \$1.402 million for 2018; \$2.610 million for 2019; \$7.630 million for 2020; \$7.598 million for 2021; \$5.622 million for 2022; \$5.090 million for 2023; \$3.430 million for 2024; \$7.620 million for 2025 and \$11.585 million in 2026
- 3. City Council consider the operating costs of \$0.371 million net in 2017; (\$0.130) million net in 2018; \$0.039 million net in 2019; \$0.013 million net in 2020; and (\$0.042) million net in 2021 resulting from the approval of the 2017 Preliminary Capital Budget for inclusion in the 2017 and future year operating budgets.

toronto.ca/budget2017



Part 1:

Preliminary 10-Year Capital Plan

Figure 1a 10-Year Capital Plan 2017 Preliminary Capital Budget and 2018 - 2021 Preliminary Capital Plan

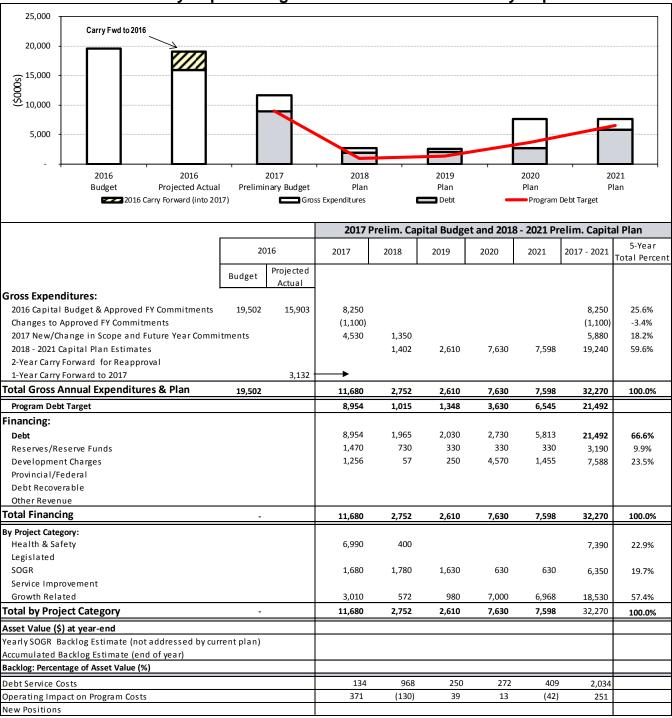
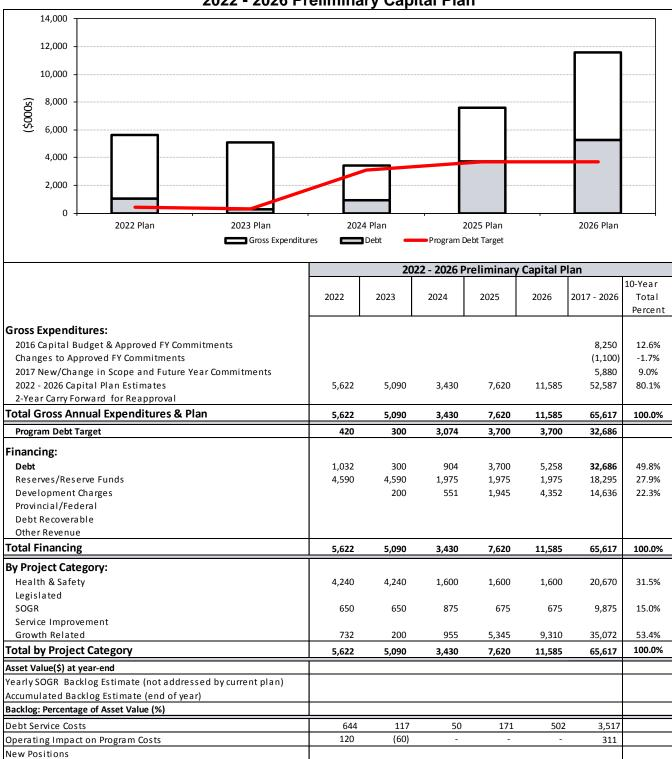


Table 1b 10-Year Capital Plan 2022 - 2026 Preliminary Capital Plan

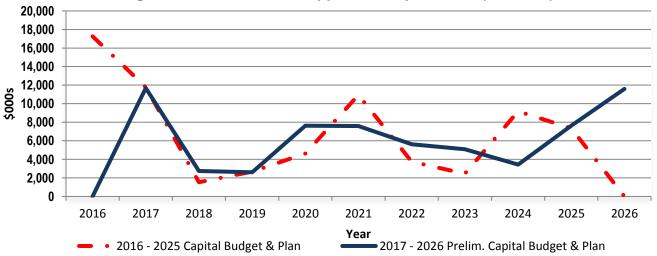


Key Changes to the 2016 - 2025 Approved Capital Plan

The 2017 Preliminary Capital Budget and the 2018 – 2026 Preliminary Capital Plan reflects a decrease of \$5.917 million in capital funding from the 2016 - 2025 Approved Capital Plan.

The chart and table below provide a breakdown of the \$5.917 million or 8.3% decrease in the Capital Program on an annual basis from 2016 to 2026.





(\$000s)	2016	2017	2018	2019	2020	2021	2022	2023	2024	2025	2026
2016 - 2025	17,260	11,780	1,542	2,677	4,630	10,930	3,750	2,450	9,170	7,345	
2017 - 2026		11,680	2,752	2,610	7,630	7,598	5,622	5,090	3,430	7,620	11,585
Change %		(0.8%)	78.5%	(2.5%)	64.8%	(30.5%)	49.9%	107.8%	(62.6%)	3.7%	
Change \$		(100)	1,210	(67)	3,000	(3,332)	1,872	2,640	(5,740)	275	

10-Year
Total
71,534
65,617
(8.3%)
(5,917)

As made evident in the chart above, the \$5.917 million decrease in the Capital Program reflects a decrease in capital projects planned for 2026 as compared to 2016. The remaining \$0.242 million reflects a decrease in capital funding over the nine common years of the Capital Plan (2017-2025) as reflected in the Table 2 on the following page.

The decrease arises from the reprioritization of Toronto Paramedic Services capital projects based on the following factors:

- The decline in costs of defibrillators allowed PS to complete Defibrillator Replacements in 2015 and 2016 freeing up planned cash flow funding for this project in 2017 which has been redirected to accommodate increased costs for Power Stretchers.
- > The need to realign cash flows with delivery timelines and the Program's historical spending patterns for equipment purchases such as the Dispatch Console project.
- Reduction in project cost estimates for the Multi-Function Station #3 project that had assumed land acquisition costs, which is no longer required.

A summary of project changes for the years 2017 to 2025 totalling \$0.242 million are provided in Table 2 below:

Table 2 Summary of Project Changes (In \$000s)

\$000s	2016	2017	2018	2019	2020	2021	2022	2023	2024	2025	2026
2016 - 2025 Capital Budget & Plan	17,260	11,780	1,542	2,677	4,630	10,930	3,750	2,450	9,170	7,345	
2017 - 2026 Prelim. Capital Budget & Plan		11,680	2,752	2,610	7,630	7,598	5,622	5,090	3,430	7,620	11,585
Capital Budget & Plan Changes (2017 - 2025)		(100)	1,210	(67)	3,000	(3,332)	1,872	2,640	(5,740)	275	

2017 - 2025 Total
54,274
54,032
(242)

	Total Project Cost	2017	2018	2019	2020	2021	2022	2023	2024	2025	2017 - 2025
Previously Approved											
Dispatch Console	1,500	(950)	950								-
Radio Replacements	1,000			1,000	(1,000)						-
Total Previously Approved		(950)	950	1,000	(1,000)	-			-	-	-
Change in Scope											
Power Stretchers	5,000	1,350	400								1,750
Multi-Function Station #2	15,455	600		(405)	4,000	(3,332)	(768)				95
Multi-Function Station #3 - Land	4,000								(4,000)		(4,000)
Multi-Function Station #3 - Facility	1,485								500	2,515	3,015
Public Access Defibrillators	942		(140)	(662)							(802)
Defibrillator Replacements	8,000	(1,100)					2,640	2,640	(2,240)	(2,240)	(300)
Total Change in Scope		850	260	(1,067)	4,000	(3,332)	1,872	2,640	(5,740)	275	(242)
Total Changes		(100)	1,210	(67)	3,000	(3,332)	1,872	2,640	(5,740)	275	(242)

Revised Total Project Cost
1,500
1,000
6,750
15,550
-
13,810
140
5,460

Significant Capital Project Changes in Toronto Paramedic Services:

Cash flow funding for the following previously approved capital projects have been adjusted based on historical spending rates, capacity and expected progress and completion of the projects, as outlined below:

Project Cost Increases:

- The Power Stretchers project includes additional funding of \$1.350 million in 2017 and \$0.400 million in 2018 that increases the total project cost by \$1.750 million to reflect increase in cost and number of the stretchers required for PS' expanding fleet. Additional funding of \$1.400 million is being re-allocated from the Equipment Reserve Fund towards this project.
- ➤ The Multi-Function Station #3 Facility project includes additional funding allocated from Land portion of the project (as noted below) to accelerate the construction of the project within the 10-year capital planning horizon.

Project Cost Decreases:

- ➤ The Multi-Function Station #3 Land project funding of \$4.000 million is being re-allocated to the Facility portion of the project. PS is currently working with Real Estate Services to explore existing City properties and therefore funding for the land purchase is no longer required.
- ➤ The *Public Access Defibrillators* project reflects a cash flow reduction of \$0.140 million in 2018 and \$0.662 million in 2019 for a total cost reduction of \$0.802 million as a result of better pricing cost decline in recent years.
- The Defibrillator Replacements project cash flow funding of \$1.100 million in 2017 is being cancelled and reallocated to the Power Stretchers project. The project was initially phased over 3 years (2015 to 2017), however, due to a price drop, all defibrillators required were purchased with the 2015 and 2016 cash flow funding that allowed the 2017 cash flow to be reallocated to the Power Stretcher project.

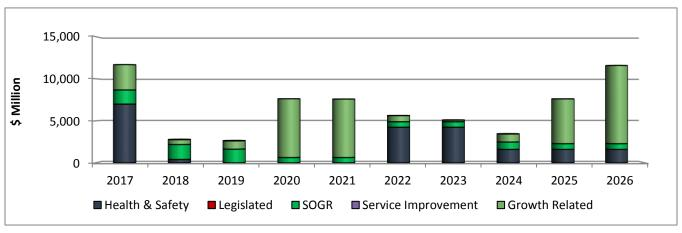
Deferrals/Accelerations:

- ➤ The *Dispatch Console* project cash flow funding of \$0.950 million is being deferred from 2017 to 2018 to better align with expected project timelines which are dependent on the readiness of equipment specifications.
- The *Radio Replacement* project cash flow of \$1.000 million is being accelerated from 2020 to 2019 as the radios will be required a year earlier.

- > The *Multi-Function Station #2* projected cash flow is being accelerated to speed up site preparation and project construction as the land has been purchased and PS is ready to move forward.
- ➤ The *Defibrillator Replacements* project cash flow budgeted in 2024 and 2025 is being accelerated to 2022 and 2023 as the life span of the defibrillators is 5 years now versus the 8 years as previously budgeted due to changing technology.

2017 - 2026 Preliminary Capital Plan





As illustrated in the chart above, the 10-Year Capital Plan for Paramedic Services of \$65.617 million predominately provides funding of 53.4% for Growth Related projects; Health & Safety and Legislative mandated projects represent 31.5% and State of Good Repair projects represent the remaining 15.0% over the 10-year period.

- A significant portion of cash flow funding has been dedicated to Growth Related projects, specifically \$35.072 million, with most of the funding in 2017 and then again in 2020, 2021 and 2025. This is reflective of the funding required to complete the construction of the Northwest District Multi-function station project in 2017 and for the Multi-Function Stations #2 and #3 in the latter years to address projected increased service demands and growth across the City.
- ➤ Health and Safety projects account for \$20.670 million with the majority of funding required in 2017 for the purchase of 220 power stretchers and the replacement of 240 cardiac monitor defibrillators. The next replacement cycle is scheduled for 2022 to 2026.
- State of Good Repair Project funding of \$9.875 million reflects the annual maintenance of the mobile data communications hardware and software and the annual replacement of medical equipment such as stair chairs, spine boards, etc. The higher levels of funding in 2017 to 2019 reflect the replacement of the 200 portable radios and ambulance radios as well as the purchase of a new dispatch console system and equipment required in the main communications centre.

The following table details, by project category, the capital projects funded in the 2017 – 2026 Preliminary Capital Budget and Plan for Toronto Paramedic Services

Table 3 2017 - 2026 Capital Plan by Project Category (In \$000)

	Total App'd Cash Flows to Date*	2017 Budget	2018 Plan	2019 Plan	2020 Plan	2021 Plan	2022 Plan	2023 Plan	2024 Plan	2025 Plan	2026 Plan	2017 - 2026 Total	Total Project Cost
Total Expenditures by Category													
Health & Safety													
Radio Infrastructure for Portable Coverage	1,000	500										500	1,000
Public access Defibrillator Program		140										140	1,000
Defibrillator Replacement Purchases							2,640	2,640				5,280	5,280
Power Stretchers	5,000	6,350	400				1,600	1,600	1,600	1,600	1,600	14,750	14,750
Sub-Total	6,000	6,990	400	-	-	-	4,240	4,240	1,600	1,600	1,600	20,670	22,030
State of Good Repair													
Mobile Data Communications		300	500	300	300	300	300	300	500	300	300	3,400	3,400
Radio Infrastructure for Portable Coverage		1,050	950	1,000								3,000	3,000
Medical Equipment Replacement Program		330										330	330
Medical Equipment Replacement Program			330	330	330	330	350	350	375	375	375	3,145	3,145
Sub-Total	-	1,680	1,780	1,630	630	630	650	650	875	675	675	9,875	9,875
Growth Related													
North West District - Multi-Function Station		1,000										1,000	15,505
Multi-Function Station #2		600		250	7,000	6,968	732					15,550	15,550
Additional Ambulances (2017-2019)		1,260	572	730								2,562	2,562
Multi-Function Station #3									500	4,000	9,310	13,810	15,550
Ambulance Post Program								200	455	1,345		2,000	2,000
Paramedic Services Infrastructure Study	150	150										150	150
Sub-Total Sub-Total	150	3,010	572	980	7,000	6,968	732	200	955	5,345	9,310	35,072	51,317
Total Expenditures by Category (excluding carry forward)	6,150	11,680	2,752	2,610	7,630	7,598	5,622	5,090	3,430	7,620	11,585	65,617	83,222

^{*}Life to Date approved cash flows are provided for multi-year capital projects with cash flow approvals prior to 2016, excluding ongoing capital projects (i.e. Civic Improvement projects)

2017 – 2026 Capital Projects

The 10-Year Capital Plan supports Toronto Paramedic Service's objectives of improving service delivery by building multi-function stations for better staff deployment and asset management while investing in health and safety and SOGR projects to ensure the replacement of medical and mobile data equipment that has reached its useful life.

Health and Safety

- Major Health and Safety projects include:
 - ➤ Radio Infrastructure for Portable Coverage (\$0.500 million) Funding is included for the replacement of 200 portable radios used by paramedics that will be compatible with the new radio system infrastructure shared with Toronto Police Services and Toronto Fire Services.
 - ➤ Public Access Defibrillator Program (\$0.140 million) The project will replace 125 Automatic External Defibrillators (AEDs) currently installed at City of Toronto workplaces and facilities to ensure rapid treatment of those who suffer a cardiac arrest on site.
 - ➤ Defibrillator Replacement Purchases (\$5.280 million) Funding is provided for the replacement of 240 Cardiac Monitor Defibrillators, highly technical medical devices that are able to assess the presence of electrical activity within cardiac muscle with a lifecycle of 5 to 7 years.
 - ➤ Power Stretchers (\$14.750 million) Funding is required to complete the purchase and deployment of 220 new Power Stretchers in 2017 and 2018 for \$6.750 million to alleviate health and safety concerns related to heavy lifting for paramedics. With a lifespan of 5 years, replacement funding of \$8.000 million is planned beginning in 2022.

State of Good Repair (SOGR)

- > SOGR projects account for \$9.875 million or 15.0% of the total Preliminary 10-Year Capital Plan's funding for the following projects:
 - Mobile Data Communications (\$3.400 million) Funding is included for the replacement of mobile data equipment installed in approximately 27 ambulances replaced annually.
 - ➤ Radio Infrastructure for Portable Coverage (\$3.000 million) The project will replace 200 radios for use in ambulance vehicles with a lifecycle replacement of 10 years.
 - Medical Equipment Replacement Program (\$3.475 million) Funding is included for the annual replacement of stretchers, stair chairs, scoop stretchers, spine boards, etc. to address increase in service demands.

Growth Related

- Major Growth Related projects total \$35.072 million and represent 53.4% of the total 10-Year Capital Plan in spending for the following projects:
 - 3 Multi-Function station projects with 20 or more ambulance bays to facilitate greater efficiencies in staff deployment and asset management for an increasing number of ambulance vehicles that are on the road.
 - The Northwest Multi-function Station project that had a total project cost of \$15.505 million approved in 2013 including the cost of land of \$4.050 million, \$1.000 million in unspent funding will complete the project by 2017.
 - The Multi-Function Station #2 project with a total project cost of \$15.550 million to fund the construction of the new facility on City-owned property in the Progress Avenue & Kennedy Road area starting towards the end of 2019.
 - The Multi-Function Station #3 with funding of \$13.810 million for project design and site preparation planned in 2025 and expected completion by 2028.
 - Additional Ambulances (2017-2019) project (\$2.562 million) –The purchase of 18 new Ambulance Vehicles over a 3-year period to accommodate the increase in emergency call demands as well as increase of 220 paramedic positions approved between 2014 - 2016.
 - Ambulance Post Program project (\$2.000 million) Funds are provided for the construction of 2 smaller storefront posts to augment the services provided by Multi-function Station #2 catchment area.
 Paramedics will book on and off at Multi-Function Station #2 but will be deployed during the shift to strategic posts while waiting for their next emergency response call.
 - Paramedic Services Infrastructure Study project (\$0.150 million) This project will provide funding to continue exploring the best approach to generate operating efficiencies with the new dispatch model from ambulance stations to smaller posts and multi-function stations strategically located across the City.

2017 Preliminary Capital Budget and Future Year Commitments

Included as a sub-set of the 10-Year Capital Plan is the 2017 Preliminary Capital Budget and Future Year Commitments that consists of 2017 and future year cash flow funding for projects previously approved by Council; adjustments (Scope Change) to those previously approved projects; as well as new projects that collectively require Council approval to begin, continue or complete capital work.

 Table 3a below lists the 2017 Preliminary Capital Budget and Future Year Commitments for Toronto Paramedic Services:

Table 3a 2017 Cash Flow & Future Year Commitments (In \$000s)

	2017	2018	2019	2020	2021	2022	2023	2024	2025	2026	Total 2017 Cash Flow & FY Commits
					-	-		-			
Expenditures:											
Previously Approved											-
Power Stretchers	5,000										5,000
Paramedic Services Infrastructure Study	150										150
NW District Multi-Function (Facility)	1,000										1,000
Portable Radio Replacements	500										500
Ambulance Radio Replacement	500										500
Subtotal	7,150	-	-	-	-	-	-	-	-	-	7,150
Change in Scope											
Power Stretchers (Supplemental)	1,350	400									1,750
Subtotal	1,350	400	-	-	-	-	-	-	-	-	1,750
New w/Future Year											
Multi-Function Station #2 (Facility)	600										600
Mobile Data Communication	300										300
Dispatch Console Replacement	550	950									1,500
Public Access Defibrillator Replacements	140										140
Medical Equipment Replacement Program	330										330
Additional Ambulances (2017)	1,260										1,260
Subtotal	3,180	950	-	-	-	-	-	-	-	-	4,130
Total Expenditure	11,680	1,350	-	-	-	_	_	-	-	-	13,030
Financing:		•									-
Debt/CFC	8,954	950									9,904
Debt Recoverable											-
Other											-
Reserves/Res Funds	1,470	400									1,870
Development Charges	1,256										1,256
Provincial/Federal											-
Total Financing	11,680	1,350	-	-	-	-	-	_	-	-	13,030

 Approval of the 2017 Preliminary Capital Budget of \$11.680 million will result in the future year funding commitments of \$1.350 million in 2018.

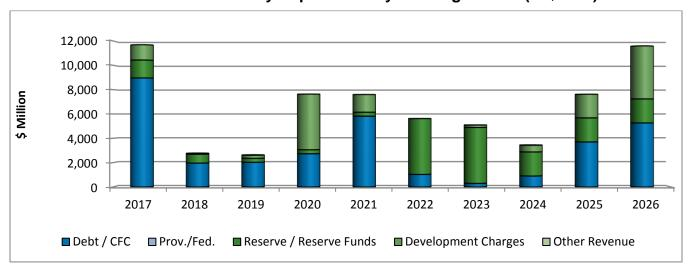


Chart 3
2017 – 2026 Preliminary Capital Plan by Funding Source (In \$000s)

The 10-Year Capital Plan of \$65.617 million will be funded by the following sources:

- Debt accounts for \$32.686 million or 49.8% of the financing over the 10-year period which meets the debt guideline over the 10-year planning period.
 - ➤ The debt requirement is above the debt target in 2018, 2019 and 2022 and below the target in 2020, 2021 and 2024 as a result of revising cash flows for the Multi-function Station#2 and #3 project based on the revised project implementation timeline and change in land purchase requirement.
- Reserve funding constitutes \$18.295 million or 27.9% of required funding over 10 years for the following major projects:
 - > Public Access Defibrillator Program.
 - Defibrillators Replacement Purchases.
 - > Purchase of Power Stretchers and replacement purchase as these items have a life of 5 years.
 - Annual Replacement of Medical Equipment.
- ➤ Development Charges, which represent \$14.636 million or 22.3% of the 10-Year Capital Budget and Plan's funding source, provide funding for the following projects that are driven by growth:
 - Construction of the Northwest Multi-function Station project and two future multi-function stations planned to start in 2019 and 2024.
 - > The purchase of 18 new ambulance vehicles.
 - Ambulance Post Program.

State of Good Repair (SOGR) Backlog

- Toronto Paramedic Services does not have a state of good repair backlog for its equipment as these are replaced according to their Equipment Replacement schedule. In order to maintain regulatory compliance with the Ministry of Health and Long Term Care ensuring service continuity, staff and patient safety.
 - The 10-Year Capital Plan dedicates funding of \$9.875 million over the 10-year plan period for medical and mobile data equipment including ambulance radios as well as the dispatch console equipment required in the main communication centre on the basis of the replacement schedules.
- Toronto Paramedic Services' 10-Year Capital Plan does not account for the SOGR backlog of its facilities as all asset management projects for existing stations and buildings were transferred to Facilities Management and Real Estate Division (FMRE) in 2010 to ensure that consistency in maintenance standards are applied throughout City facilities.

10-Year Capital Plan: Net Operating Budget Impact

Table 5
Net Operating Impact Summary (In \$000s)

	2017 I	Budget	2018	3 Plan	2019	Plan	2020) Plan	2021	Plan	2017	- 2021	2017 -	- 2026
Projects	\$000s	Positions	\$000s	Positions	\$000s	Positions	\$000s	Positions	\$000s	Positions	\$000s	Positions	\$000s	Positions
Previously Approved														
Power Stretchers	113.0		(113.0)								-	-	-	-
NW District Multi-Function Station	90.0		(45.0)								45.0	-	45.0	-
Additional Ambulance	256.0		28.0		39.0		13.0		(42.0)		294.0	-	294.0	-
New Defibrillators	(88.0)										(88.0)	-	(88.0)	-
New Projects - Future Years											-	-	-	-
Multi-Function Station #2											-	-	60.0	-
Total (Net)	371.0	-	(130.0)	-	39.0	-	13.0	-	(42.0)	-	251.0	-	311.0	-

The Preliminary 10-Year Capital Plan will increase future year Operating Budgets by a total of \$0.311 million net over the 2017 – 2026 period, as shown in the table above.

This is required to sustain the following capital projects that will be completed in 2017:

- An increase to the Equipment Reserve of \$0.113 million is required for the lifecycle replacement of new Stretchers which is expected to be 5 years.
 - These operating costs are eligible for 50% provincial funding based on budgeted spending in previous years what results in cost reduction of \$0.113 million in 2018.
 - With the anticipated completion, the North West District Multi-function Station will result in an impact of \$0.090 million in 2017 required for utilities and maintenance of the new station with a reduction of \$0.045 million in 2018 when operating costs become eligible for provincial subsidy of 50%.
 - In 2017, Additional Ambulances project will result in an operating impact of \$0.256 million due to Contribution required to the Vehicle Reserve for the purchase of new ambulance vehicles (\$0.216 million), vehicle parts and maintenance of additional ambulances (\$0.040 million) after receiving provincial subsidy grant of \$0.090 million for the 2016 increase in expenditures. In addition, this project will create a pressure of \$0.080 million from 2018 to 2020 with a reduction of \$0.042 million as costs become eligible in 2021 for provincial subsidy of 50%.
 - New Defibrillators Reduction of \$0.088 million in 2017 is a result of receiving provincial revenue for the 2016 budgeted transfer to Equipment Reserve of \$0.175 million.
 - These operating costs receive 50% provincial funding based on budgeted spending in previous years.

These future operating impacts will be reviewed each year as part of the annual Operating Budget process.

Table 6
Capital Project Delivery: New Temporary Positions

	CAPTOR		Project	Delivery		Salary and	d Benefits	\$ Amount	:(\$000s)	
	Project	# of		End Date						2022 -
Position Title	Number	Positions	Start Date	(m/d/yr)	2017	2018	2019	2020	2021	2026
Multi-function Station #2	AMB907920-2	0.5	01/01/2017	12/31/2021	75.0		75.0	75.0	75.0	
Multi-function Station #3	AMB908017-2	0.5	01/01/2024	12/31/2026						225.0
Total		1.0			75.0		75.0	75.0	75.0	225.0

Approval of the 2017 – 2026 Preliminary Capital Budget and Plan will continue the requirement to use 50% of the permanent Commander Fleet Operations and Facilities position for capital project delivery to implement *Multi-Function Station #2 and #3* project.

As the Commander Fleet & Facilities Position is required to complete site visits, meet with the contractors and
work with Facilities staff to ensure the completion of the construction of the Multi-function station #2 and #3
projects remains on schedule and to ensure Paramedics Services needs are met.



Part 2:

Issues for Discussion

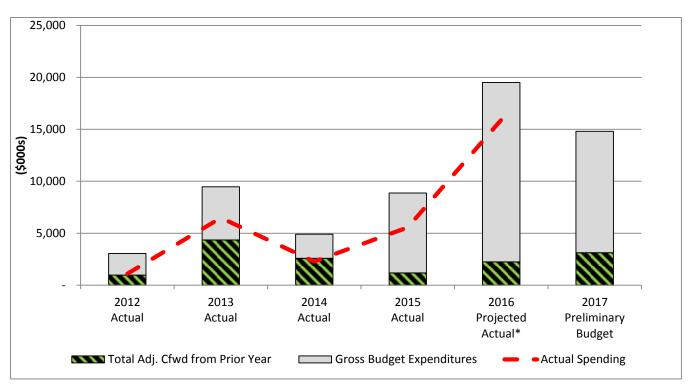
Issues for Discussion

Issues Impacting the 2017 Capital Budget

Review of Capital Projects and Spending

- City Council, at its meeting of July 12, 2016 considered the report entitled "2017 Budget Process Budget Directions and Schedule EX16.37" and directed staff to:
 - ➤ Submit their 2017 2026 Capital Budget and Plans requiring that annual cash flow funding estimates be examined to more realistically match cash flow spending to project activities and timing, especially in the first 5 years of the Capital Plan's timeframe.
- The chart below shows the spending trend of the total capital program for Toronto Paramedic Services since 2012. The bars are split between new annual cash flows and funding carried forward from prior years.

Capacity to Spend – Budget vs Actual (In \$000s)



		2012			2013			2014			2015			2016		Spending
			Spending Rate			Spending Rate			Spending Rate			Spending Rate		Projected	Rate	Rate 5 Year 2012-2016
Category	Budget	Actual	%	Budget	Actual *	%	Avg. %									
Health & Safety	790	241	30.5%	1,909	1,761	92.2%	23	20	89.1%	3,097	2,123	68.5%	6,608	5,500	83.2%	77.6%
SOGR	2,126	810	38.1%	1,205	424	35.1%	1,482	1,092	73.7%	583	570	97.7%	1,372	559	40.7%	51.0%
Service Improvement				6,353	4,300	67.7%	3,394	1,161	34.2%	3,467	1,554	44.8%	9,299	7,430	79.9%	64.2%
Growth Related	130	49	37.7%							1,721	1,304	75.7%	2,223	2,423	109.0%	92.7%
Total	3,046	1,100	36.1%	9,467	6,485	68.5%	4,899	2,274	46.4%	8,869	5,550	62.6%	19,502	15,912	81.6%	68.4%

Note - 2016 Projection based on the 2016 Q3 Capital Variance Report

The chart above shows that the spending rate projected for 2016 will increase significantly when compared to the 5-year average spending rate. Major improvements in spending have occurred for equipment purchases, defibrillators, and construction of the new facility as explained further in this section.

- The low level of spending in 2012 was primarily due to technology projects that required unplanned testing and experienced staff shortages
- In 2014, the *Northwest District Multi-Function Station* project was delayed as a result of issues with the original site.
- Efforts have been made to better align budgeted cash flows with the Program's capacity to spend. The cash flows of all projects were analyzed to ensure the projects were ready to proceed and the cash flows reflected the projects' actual delivery schedules and timelines, while taking into consideration the Program debt targets and eligible Development Charge funding when establishing the annual cash flow budgets. Specifically, the following actions were taken:
 - The cash flows for the *Multi-Function Station #2 and #3* projects were accelerated to align with site preparation and project construction as the land has been purchased and the project is ready to proceed.
 - ➤ Radio Replacement project cash flows were accelerated by 1 year and the Defibrillator Replacement project by 2 years to align with their lifecycle replacement.
 - > The cash flow budgets for equipment purchases were revised after taking into consideration the time required to prepare equipment specifications as well as delivery timelines, hence the Dispatch Console project cash flows were deferred by 1 year to better align with project timelines.
 - The cash flow funding for the Defibrillator Purchase in 2017 was canceled and funding redirected to offset increased cost and number of Power Stretchers required for Paramedic Services expanding Fleet.

Paramedic Services Infrastructure Study

- PS' 2016 Approved Capital Budget included a new project, Paramedic Services Infrastructure Study with funding of \$0.250 million over 2 years (\$0.100 million in 2016 and \$0.150 million in 2017) to undertake a "Multi-Function Station Plan" to determine the most economical and efficient way to convert Paramedic Services existing service delivery model to a new Multi-Function Station dispatch model.
 - The change to the new model is expected to provide several service delivery enhancements including the following:
 - Reduced non-productive time at the start and end of shift;
 - More reliable and consistent support and supervision for staff due to their central locations;
 - More efficient use of staff resources which will increase the productive time of Paramedics throughout their shifts leading to better response times.
 - Increased asset and inventory management controls resulting from centralization;
 - Improved compliance with regulatory cleaning and equipment maintenance standards; and
 - Ability for PS to efficiently implement the coroners' recommendation to have junior paramedics paired with senior paramedic staff in their first year of work.
 - PS' 45 geographically dispersed ambulance stations and service district centres will be subject to review as part of the long-term plan strategy to convert or replace some ambulance stations with smaller paramedic posts (vehicle bays for up to 2 ambulance vehicles) with many benefits as noted below:
 - Ambulance posts require a smaller footprint than regular ambulance stations as there is no requirement for staff parking.

- Eventual replacement of ambulance stations with smaller, more efficient ambulance posts will allow PS to have ambulances posted at more locations throughout the catchment area which will reduce response times.
- ➤ PS will explore the viability of adding ambulance posts to existing city properties in conjunction with other City properties, e.g., as part of community hubs.
- > The study will also examine the possibility of divesting some of PS' regular ambulance stations and property holdings and re-investing the capital and operating savings into the development and construction of these multi-function stations and ambulance posts.
- The multi-function station model has been expanding in recent years in Ontario. Other municipalities such as Ottawa, Peel and York Paramedic Services have successfully implemented this deployment model.
- The Infrastructure Study is proceeding as planned and funding of \$0.150 million in 2017 will ensure
 Paramedic Services can continue to optimize the location of new stations and posts while identifying existing ambulance stations that could be disposed of to expedite the conversion process.

Multi-Function Stations currently in the 2017-2026 Capital Budget and Plan

- Toronto Paramedic Services' (PS) long term strategy focuses on migrating towards a "Multi-Function Facility System" versus the current stand-alone "Ambulance Station infrastructure".
- This involves construction of 4 or 5 multi-function stations, each with 20 or more garage bays, across Toronto.
- These multi-function stations will prepare all emergency paramedic and supervisory vehicles within their catchment zone for emergency deployment, providing improved flexibility in the scheduling and deployment of staff to respond to system demands, resulting in improved overall performance and service to the public.
- This strategy, while ensuring continued legislative and regulatory compliance with the Ambulance Act, will enable PS to better respond to the increasing emergency call demand in the community while achieving greater efficiencies in deploying paramedics across the City.
- The 2017-2026 Capital Budget and Plan includes 3 multi-function station projects as follows:
 - The Northwest Multi-Function Station project was approved in 2013 with a total project cost of \$15.505 million (including \$4.050 million for the cost of the land) and the 2017 Capital Budget includes \$1.000 million to complete it.
 - Issues with the original site delayed the project and an alternate site was identified and purchased in 2014. This project experienced further delays as the building permit was not issued until early in 2015 and encountered soil remediation issues that impacted the start of construction.
 - To date, the demolition and architectural design has been completed and construction of the facility is expected to be completed and become operational early in 2017.
 - The new site, 1300 Wilson Ave., is centrally located in the Keele Street and Highway 401 area that would allow for greater flexibility in staff scheduling and the deployment of ambulance vehicles within the vicinity, resulting in improved overall performance and service to the public.
 - The efficiencies and operating savings experienced by the Northwest District multi-function station will inform the design and function for the Multi-function station projects #2 and #3 with the expected construction to start towards the end of 2019 and 2025. These efficiencies and operating savings are under review and will be identified through the *Paramedic Services Infrastructure Study*.

- Multi-Function Station #2 Project \$15.550 million (2017, 2019-2022)
 - The land has been purchased at 330 Progress Road that meets the specifications required for PS' second multi-function station. It is in the Northeast Scarborough area, close to highway access which meets PS' transportation requirements. The land has the capacity to build a station with double the capacity of the Northwest Multi-function Station at 1300 Wilson Station (see above).
 - The Multi-Function Station #2 Project includes funding of \$0.600 million in 2017 to speed up site preparation and project construction.
- Multi-function Station#3 Project \$13.810 million (2024-2026).
 - The debt funding of \$4.000 million allocated to Multi-Function Station #3 for land purchase was reallocated to the Facility portion of the project in 2025 and 2026. PS is currently working with Real Estate Services to explore existing City's properties and therefore does not require funding for land purchase.
 - PS' key priority is to find a location in the City's southeast region, however, if a property is more readily available in the southwest portion of the city, then the 3rd multi-function station will be built in that area first.



Appendices

Appendix 1 2016 Performance

2016 Key Accomplishments

In 2016, Toronto Paramedic Services made significant progress and/or accomplished the following:

✓ Completed the Defibrillator Replacement Project (96 Units in 2016)

Continued progress on the following projects:

- √ 1300 Wilson Avenue Multi-Function Station substantially completed
- ✓ Power Stretcher purchases
- ✓ Additional Ambulances purchases (19 Units in 2016)
- ✓ Dispatch Console Project
- √ Ambulance Radios Replacement Project
- ✓ Multi-Function Station Study
- ✓ Mobile Data Communications Equipment Replacement
- ✓ Medical Equipment Replacements

2016 Financial Performance

2016 Budget Variance Analysis (in \$000's)

2016 Budget	As of Sept	. 30, 2016	Projected Actu	als at Year-End	Unspent	: Balance
\$	\$	% Spent	\$	% Spent	\$ Unspent	% Unspent
19,502	8,539	43.8%	15,912	81.6%	3,590	18.4%

^{*} Based on 2016 Third Quarter Capital Variance Report

For additional information regarding the 2016 Q3 capital variances and year-end projections for Toronto Paramedic Services, please refer to the attached link for the report entitled "Capital Variance Report for the Nine-Month Period Ended September 30, 2016" considered by City Council at its meeting on December 13, 2016. http://app.toronto.ca/tmmis/viewAgendaltemHistory.do?item=2016.BU26.4

Impact of the 2016 Capital Variance on the 2017 Preliminary Capital Budget

- As a result of the delays in the capital projects, as described in the 2016 Q3 Capital Variance Report, funding
 of \$3.132 million is being carried forward to the 2017 Preliminary Capital Budget to continue the capital work.
- A detailed review of the 2017 2026 Preliminary Capital Budget and Plan has been conducted and the necessary adjustments have been made to the timing of cash flow funding for unique and major capital projects such as Dispatch Console Model, Radio and Defibrillator Replacement and Defibrillator Purchase, which are the major contributors to annual under expenditures.
- By realigning the cash flow funding to project schedule and timelines, the 2017 Preliminary Capital Budget reflects readiness to proceed and will lead to a higher rate of spending.

toronto.ca/budget2017

Appendix 2

2017 Preliminary Capital Budget; 2018 to 2026 Preliminary Capital Plan (\$000s)

				(+,										
Project	Total Project Cost	Prior Year Carry Forward	2017	2018	2019	2020	2021	2017 - 2021	2022	2023	2024	2025	2026	2017 - 2026 Total
Health & Safety:														
Radio Infrastructure for Portable Coverage	1,009		500					500						500
Public access Defibrillator Program	140		140					140						140
Defibrillator Replacement Purchases (2022-2023)	11,480	400						400						400
Defibrillator Replacement Purchases (2015-2017)	5,280								2,640	2,640				5,280
Power Stretchers 2015-2017	8,000		5,000					5,000						5,000
Power Stretchers (Supplemental)	1,750	200	1,350	400				1,950						1,950
Power Stretchers (Replacements)	8,000								1,600	1,600	1,600	1,600	1,600	8,000
Sub-Total	35,659	600	6,990	400	-	-	-	7,990	4,240	4,240	1,600	1,600	1,600	21,270
State of Good Repair:														
Mobile Data Communications - Future Years	3,100			500	300	300	300	1,400	300	300	500	300	300	3,100
Mobile Data Communications - 2017	300		300					300						300
Mobile Data Communications - 2016	300	200						200						200
Dispatch Console Replacement	1,500		550	950				1,500						1,500
Ambulance Radio Replacement	1,500	482	500					982						982
Amublance Radio Replacement (Future Years)	1,000				1,000			1,000						1,000
Medical Equipment Replacement Program - 2016	310	100						100						100
Medical Equipment Replacement Program - 2017	330		330					330						330
Medical Equipment Replacement Program - Future Years	3,145			330	330	330	330	1,320	350	350	375	375	375	3,145
Sub-Total	11,485	782	1,680	1,780	1,630	630	630	7,132	650	650	875	675	675	10,657
Growth Related:														
North West District - Multi-Function Station	15,505	1,500	1,000					2,500						2,500
Multi-Function Station #2	15,550		600		250	7,000	6,968	14,818	732					15,550
Additional Ambulances (2017-2019)	4,362	200	1,260	572	730			2,762						2,762
Multi-Function Station #3	13,810							-			500	4,000	9,310	13,810
Ambulance Post Program	2,000							-		200	455	1,345		2,000
Paramedic Services Infrastructure Study	250	50	150					200						200
Sub-Total	51,477	1,750	3,010	572	980	7,000	6,968	20,280	732	200	955	5,345	9,310	36,822
Total	98,621	3,132	11,680	2,752	2,610	7,630	7,598	35,402	5,622	5,090	3,430	7,620	11,585	68,749

Appendix 3

2017 Preliminary Capital Budget; 2018 to 2026 Preliminary Capital Plan

Report Phase 2 - Program 12 Toronto Paramedic Services Program Phase 2 Sub-Project Category 01,02,03,04,05,06,07 Part B Sub-Project Status S2,S5,S6 Part C Sub-Project Status S2,S3,S4

CITY OF TORONTO

Gross Expenditures (\$000's)

2017 Preliminary Capital Budget: 2018 to 2026 Preliminary Capital Plan

Toronto	Paramedic Services																						
						Curre	ent and F	uture Year	Cash Flo	w Commitn	nents			Cu	rrent and Fu	ıture Year	Cash Flor	w Commitm	nents F	inanced	Ву		
PrioritySu	<u>oject No.</u> <u>Project Name</u> bProj No. Sub-project Name	Ward	Stat.	Cat.	2017	2018	2019	2020	2021	Total 2017-2021	Total 2022-2026	Total 2017-2026	Provincial Grants and Subsidies	Federal Subsidy	Development Charges	Reserves	Reserve Funds	Capital from Current O	ther 1	Other2	Reco	ebt - verable	Total Financing
AMB908016	Power Stretchers																						
5 1	Power Stretchers 2015-2017	CW	S2	01	5,200	0	0	0	0	5,200	0	5,200	C) (0	0	0	0	0	0	5,200	0	5,200
5 2	Power Stretchers - Replacements	CW	S6	01	0	0	0	0	0	0	8,000	8,000	c) (0	8,000	0	0	0	0	0	0	8,000
5 3	Power Stretchers (Supplemental)	CW	S3	01	1,350	400	0	0	0	1,750	0	1,750	c) (0	1,400	0	0	0	0	350	0	1,750
	Sub-total				6,550	400	0	0	0	6,950	8,000	14,950	0	C	0	9,400	0	0	0	0	5,550	0	14,950
AMB908017	Multi-Function Station #3																						
1 2	Multi-Function Station #3 (FACILITY)	CW	S6	05	0	0	0	0	0	0	13,810	13,810	c) (6,797	0	0	0	0	0	7,013	0	13,810
	Sub-total				0	0	0	0	0	0	13,810	13,810	0	C	6,797	0	0	0	0	0	7,013	0	13,810
AMB908161	Paramedic Services Infrastructure Study																						
1 1	Paramedic Services Infrastructure Study	CW	S2	05	200	0	0	0	0	200	0	200	c) (0	0	0	50	0	0	150	0	200
	Sub-total				200	0	0	0	0	200	0	200	0	C	0	0	0	50	0	0	150	0	200
AMB907827	North West District - Multi-Function Station	<u>n</u>																					
1 1	NW District Multi-Function (FACILITY)	09	S2	05	2,500	0	0	0	0	2,500	0	2,500	c) (250	0	0	0	0	0	2,250	0	2,500
	Sub-total				2,500	0	0	0	0	2,500	0	2,500	0	C	250	0	0	0	0	0	2,250	0	2,500
AMB907920	Multi-Function Station #2																					ļ	1
1 2	Multi-Function Station #2 (FACILITY)	30	S5	05	600	0	250	7,000	6,968	14,818	732	15,550	C) (6,275	0	0	0	0	0	9,275	0	15,550
	Sub-total				600	0	250	7,000	6,968	14,818	732	15,550	0	C	6,275	0	0	0	0	0	9,275	0	15,550
AMB908160	Ambulance Post Program																						
1 1	Ambulance Post Program (2023-2025)	CW	S6	05	0	0	0	0	0	0	2,000	2,000	c) (251	0	0	0	0	0	1,749	0	2,000
	Sub-total				0	0	0	0	0	0	2,000	2,000	0	C	251	0	0	0	0	0	1,749	0	2,000
AMB000137	Mobile Data Communications																						
2 9	Mobile Data Communications - Future year	ars CW	S6	03	0	500	300	300	300	1,400	1,700	3,100	c) (0	0	0	0	0	0	3,100	0	3,100
2 16	Mobile Data Communications - 2016	CW	S2	03	200	0	0	0	0	200	0	200	c) (0	0	0	200	0	0	0	0	200
2 17	Mobile Data Communications - 2017	CW	S4	03	300	0	0	0	0	300	0	300	c) (0	0	0	0	0	0	300	0	300
	Sub-total				500	500	300	300	300	1,900	1,700	3,600	0	C	0	0	0	200	0	0	3,400	0	3,600
AMB906057	Radio Infrastructure for Portable Coverage	<u> </u>																					
2 6	Portable Radio Replacements	CW	S2	01	500	0	0	0	0	500	0	500	C) (0	0	0	0	0	0	500	0	500

Report Phase 2 - Program 12 Toronto Paramedic Services Program Phase 2 Sub-Project Category 01,02,03,04,05,06,07 Part B Sub-Project Status S2,S5,S6 Part C Sub-Project Status S2,S3,S4

CITY OF TORONTO

Gross Expenditures (\$000's)

Toronto Paramedic Services

							Curre	ent and Fu	iture Year	Cash Flov	w Commitm	nents			Cur	rent and Fu	uture Yea	r Cash Flo	ow Commi	tments F	inanced	Ву		
		Project Name Sub-project Name	Ward	Stat.	Cat.	2017	2018	2019	2020	2021	Total 2017-2021	Total 2022-2026	Total 2017-2026	Provincial Grants and Subsidies	Federal Subsidy	Development Charges	Reserves	Reserve Funds		Other 1	Other2	Debt Recove		Total Financing
AMB906		astructure for Portable Coverage																						Ť
2 7	Dispatch C	Console Replacement	CW	S5	03	550	950	0	0	0	1,500	0	1,500	0	0	0	0	0	0	C	0	1,500	0	1,500
2 8	Ambulance	e Radio Replacement	CW	S2	03	982	0	0	0	0	982	0	982	0	0	0	0	0	0	C	0	982	0	982
2 9	Ambulance years)	e Radio Replacement (Future	CW	S6	03	0	0	1,000	0	0	1,000	0	1,000	0	0	0	0	0	0	C	0	1,000	0	1,000
		Sub-total				2,032	950	1,000	0	0	3,982	0	3,982	0	0	0	0	0	0	C	0	3,982	0	3,982
AMB907	'921 Additional	Ambulances (2017-2019 @9 vehi	cles/		İ																			
1 2	Additional	Ambulances (2018-2019)	CW	S6	05	0	572	730	0	0	1,302	0	1,302	0	0	57	0	0	0	C	0	1,245	0	1,302
3 1	Additional	Ambulances (2016)	CW	S2	05	200	0	0	0	0	200	0	200	0	0	0	0	0	0	C	0	200	0	200
3 3	Additional	Ambulances (2017)	CW	S4	05	1,260	0	0	0	0	1,260	0	1,260	0		.,,,,,,,	0			C		254	0	1,260
		Sub-total				1,460	572	730	0	0	2,762	0	2,762	0	0	1,063	0	0	0	C	0	1,699	0	2,762
AMB906	058 Public Acc	ess Defibrillator Program																						
4 6	Public Acce	ess Defibrillator Replacements	CW	S4	01	140	0	0	0	0	140	0	140	0	0	0	140	0	0	С	0	0	0	140
		Sub-total				140	0	0	0	0	140	0	140	0	0	0	140	0	0	C	0	0	0	140
AMB907	7094 Defibrillato	r Replacement Purchases			ĺ																			
5 2	Defibrillato 2015-2017	r Replacement Purchases	CW	S2	01	400	0	0	0	0	400	0	400	0	0	0	400	0	0	C	0	0	0	400
5 4	Defibrillato 2022-2023	r Replacement Purchases	CW	S6	01	0	0	0	0	0	0	5,280	5,280	0	0	0	5,280	0	0	C	0	0	0	5,280
		Sub-total				400	0	0	0	0	400	5,280	5,680	0	0	0	5,680	0	0	C	0	0	0	5,680
AMB907	7787 Medical Ec	quipment Replacement Program			İ																			
5 3	Medical Ec Future	quipment Replacement Program -	CW	S6	03	0	330	330	330	330	1,320	1,825	3,145	0	0	0	3,145	0	0	C	0	0	0	3,145
5 5	Medical Ed	quipment Replacement - 2016	CW	S2	03	100	0	0	0	0	100	0	100	0	0	0	100	0	0	C	0	0	0	100
5 6	Medical Ed	quipment Replacement - 2017	CW	S4	03	330	0	0	0	0	330	0	330	0			330			C		0	0	330
		Sub-total				430	330	330	330	330	1,750	1,825	3,575	0	0	0	3,575	0	0	C	0	0	0	3,575
Total	l Program E	xpenditure				14,812	2,752	2,610	7,630	7,598	35,402	33,347	68,749	0	0	14,636	18,795	0	250	C	0	35,068	0	68,749

Nov-23-2016 11:24:50

Page 3 of 3

Report 7C

Report Phase 2 - Program 12 Toronto Paramedic Services Program Phase 2 Sub-Project Category 01,02,03,04,05,06,07 Part B Sub-Project Status S2,S5,S6 Part C Sub-Project Status S2,S3,S4

CITY OF TORONTO

Gross Expenditures (\$000's)

Toronto Paramedic Services

		C	urrent and	Future Ye	ar Cash F	low Comn	nitments ar	nd Estimate	s		Current	and Future	e Year Cas	sh Flow Co	ommitme	nts and E	Estimates	Finan	ced By	
<u>Sub-</u> <u>Project No.</u> <u>Project Name</u> Priority SubProj No. Sub-project Name Ward	Stat. Cat.	2017	2018	2019	2020	2021	Total 2017-2021	Total 2022-2026	Total 2017-2026	Provincial Grants and Subsidies	Federal De Subsidy	evelopment Charges		Reserve Funds	Capital from Current	Other 1	Other2		Debt - Recoverable	Total Financing
Financed By:																				
Development Charges		1,256	57	250	4,570	1,455	7,588	7,048	14,636	0	0	14,636	0	0	0	0	0		0 0	14,636
Reserves (Ind. "XQ" Ref.)		1,970	730	330	330	330	3,690	15,105	18,795	0	0	0	18,795	0	0	0	0		0 0	18,795
Capital from Current		250	0	0	0	0	250	0	250	0	0	0	0	0	250	0	0		0 0	250
Debt		11,336	1,965	2,030	2,730	5,813	23,874	11,194	35,068	0	0	0	0	0	0	0	0	35,06	68 0	35,068
Total Program Financing		14,812	2,752	2,610	7,630	7,598	35,402	33,347	68,749	0	0	14,636	18,795	0	250	0	0	35,06	68 0	68,749

Status Code	Description
S2	S2 Prior Year (With 2017 and\or Future Year Cashflow)
S3	S3 Prior Year - Change of Scope 2017 and\or Future Year Cost\Cashflow)
S4	S4 New - Stand-Alone Project (Current Year Only)
S5	S5 New (On-going or Phased Projects)
S6	S6 New - Future Year (Commencing in 2018 & Beyond)

Category Code Description

01 Health and Safety C01 02 Legislated C02 03 State of Good Repair C03

04 Service Improvement and Enhancement C04

 05
 Growth Related C05

 06
 Reserved Category 1 C06

 07
 Reserved Category 2 C07

Appendix 4

2017 Cash Flow and Future Year Commitments

Report Phase 2 - Program 12 Toronto Paramedic Services Program Phase 2 Part B Sub-Project Status S2 Part C Sub-Project Status S2,S3,S4,S5 Sub-Project Category 01,02,03,04,05,06,07 User Fields ALL

CITY OF TORONTO

Gross Expenditures (\$000's)

Tor	onto l	Paramedic Services]																		
						Current and Future Year Cash Flow Commitments									Cu	rrent and F	uture Year Ca	ash Flov	v Comm	itments	Financed	Ву		
	ritySub	ject No. Project Name Proj No. Sub-project Name Mobile Data Communications	Ward	Stat.	Cat.	2017	2018	2019	2020	2021	Total 2017-2021	Total 2022-2026	Total 2017-2026	Provincial Grants and Subsidies	Federal Subsidy	Development Charges	Reserves F	eserve Funds (Capital from Current	Other 1	Other2	Recov	bt - /erable	Total Financing
2	16	Mobile Data Communications - 2016	CW	S2	03	200	0	0	0	0	200	0	200	0	0	0	0	0	200)	0 0	0	0	200
2	17	Mobile Data Communications - 2017	CW	S4	03	300	0	0	0	0	300	0	300	0	O	0	0	0	0)	0 0	300	0	300
		Sub-total				500	0	0	0	0	500	0	500	0	C	0	0	0	200) (0 0	300	0	500
AMB:	906057	Radio Infrastructure for Portable Coverage	_											İ										
2	6	Portable Radio Replacements	CW	S2	01	500	0	0	0	0	500	0	500	0	C	0	0	0	0)	0 0	500	0	500
2	7	Dispatch Console Replacement	CW	S5	03	550	950	0	0	0	1,500	0	1,500	0	C	0	0	0	0)	0 0	1,500	0	1,500
2	8	Ambulance Radio Replacement	CW	S2	03	982	0	0	0	0	982	0	982	0	C	0	0	0	0)	0 0	982	0	982
		Sub-total				2,032	950	0	0	0	2,982	0	2,982	0	C	0	0	0	0) (0 0	2,982	0	2,982
AMB:	906058	Public Access Defibrillator Program																					\dashv	
4	6	Public Access Defibrillator Replacements	cw	S4	01	140	0	0	0	0	140	0	140	0	C	0	140	0	0)	0 0	0	0	140
		Sub-total				140	0	0	0	0	140	0	140	0	C	0	140	0	0)	0 0	0	0	140
AMB	907094	Defibrillator Replacement Purchases																						
5	2	Defibrillator Replacement Purchases 2015-2017	CW	S2	01	400	0	0	0	0	400	0	400	0	C	0	400	0	0)	0 0	0	0	400
		Sub-total				400	0	0	0	0	400	0	400	0	C	0	400	0	0)	0 0	0	0	400
AMB:	907787	Medical Equipment Replacement Program																						
5	5	Medical Equipment Replacement - 2016	CW	S2	03	100	0	0	0	0	100	0	100	0	C	0	100	0	0)	0 0	0	0	100
5	6	Medical Equipment Replacement - 2017	CW	S4	03	330	0	0	0	0	330	0	330	0	C	0	330	0	0)	0 0	0	0	330
		Sub-total				430	0	0	0	0	430	0	430	0	C	0	430	0	0)	0 0	0	0	430
AMB!	907827	North West District - Multi-Function Station	<u>.</u>																					
1	1	NW District Multi-Function (FACILITY)	09	S2	05	2,500	0	0	0	0	2,500	0	2,500	0	C	250	0	0	0)	0 0	2,250	0	2,500
		Sub-total				2,500	0	0	0	0	2,500	0	2,500	0	C	250	0	0	0)	0 0	2,250	0	2,500
AMB	907920	Multi-Function Station #2																						
1	2	Multi-Function Station #2 (FACILITY)	30	S5	05	600	0	0	0	0	600	0	600	0	C	0	0	0	0)	0 0	600	0	600
		Sub-total				600	0	0	0	0	600	0	600	0	C	0	0	0	0)	0 0	600	0	600
AMB	907921	Additional Ambulances (2017-2019 @9 veh	nicles/																					
3	1	Additional Ambulances (2016)	CW	S2	05	200	0	0	0	0	200	0	200	0	C	0	0	0	0)	0 0	200	0	200

Report Phase 2 - Program 12 Toronto Paramedic Services Program Phase 2 Part B Sub-Project Status S2 Part C Sub-Project Status S2, S3,S4,S5 Sub-Project Category 01,02,03,04,05,06,07 User Fields ALL

CITY OF TORONTO

Gross Expenditures (\$000's)

Toronto Paramedic Services

					Current and Future Year Cash Flow Commitments									Current and Future Year Cash Flow Commitments Financed By											
Sub- Project No. Project Name PrioritySubProj No. Sub-project Name	Ward	Stat. (Cat.	2017	2018	2019	2020	2021	Total 2017-2021	Total 2022-2026	Total 2017-2026	Provincial Grants and Subsidies	Federal Subsidy	Development Charges	Reserve Reserves Funds	Capital from Current	Other 1	Other2	Del Recov Debt	erable	Total Financing				
AMB907921 Additional Ambulances (2017-2019 @9 ve	ehicles/\																								
3 3 Additional Ambulances (2017)	CW	S4	05	1,260	0	0	0	0	1,260	0	1,260	О	0	1,006	0	0 0	0	0	254	0	1,260				
Sub-total				1,460	0	0	0	0	1,460	0	1,460	0	C	1,006	0	0 0	0	0	454	0	1,460				
AMB908016 Power Stretchers												İ													
5 1 Power Stretchers 2015-2017	CW	S2	01	5,200	0	0	0	0	5,200	0	5,200	О	0	0	0	0 0	0	0	5,200	0	5,200				
5 3 Power Stretchers (Supplemental)	CW	S3	01	1,350	400	0	0	0	1,750	0	1,750	o	0	0	1,400	0 0	0	0	350	0	1,750				
Sub-total			Ī	6,550	400	0	0	0	6,950	0	6,950	0	C	0	1,400	0 0	0	0	5,550	0	6,950				
AMB908161 Paramedic Services Infrastructure Study																									
1 1 Paramedic Services Infrastructure Study	CW	S2	05	200	0	0	0	0	200	0	200	0	0	0	0	0 50	0	0	150	0	200				
Sub-total				200	0	0	0	0	200	0	200	0	C	0	0	0 50	0	0	150	0	200				
Total Program Expenditure		14,812	1,350	0	0	0	16,162	0	16,162	0	O	1,256	2,370	0 250	0	0	12,286	0	16,162						
1												•													

Report Phase 2 - Program 12 Toronto Paramedic Services Program Phase 2 Part B Sub-Project Status S2 Part C Sub-Project Status S2, S3,S4,S5 Sub-Project Category 01,02,03,04,05,06,07 User Fields ALL

CITY OF TORONTO

Gross Expenditures (\$000's)

Toronto Paramedic Services

		Current and	Future Y	ear Cash I	Flow Comr	nitments ar	nd Estimate	s	Current and Future Year Cash Flow Commitments and Estimates Financed By										
<u>Sub- Project No. Project Name</u> Priority SubProj No. Sub-project Name Ward Stat. C	at. 2017	2018	2019	2020	2021	Total 2017-2021	Total 2022-2026	Total 2017-2026	Provincial Grants and Subsidies	Federal De Subsidy	evelopment Charges		Reserve Funds	Capital from Current	Other 1	Other2	Re	Debt - ecoverable	Total Financing
Financed By: Development Charges	1,256	0	0	0) 0	1,256	0	1,256	0	0	1,256	0	0	0	() 0	() 0	1,256
Reserves (Ind. "XQ" Ref.)	1,970	400	0	0	0	2,370	0	2,370	0	0	0	2,370	0	0	(0	(0 0	2,370
Capital from Current	250	0	0	0	0	250	0	250	0	0	0	0	0	250	(0	(0	250
Debt	11,336	950	0	0	0	12,286	0	12,286	0	0	0	0	0	0	(0	12,286	6 0	12,286
Total Program Financing	14,812	1,350	0	0	0	16,162	0	16,162	0	0	1,256	2,370	0	250	(0	12,286	6 0	16,162

iaius coue	Description
.0	CO D-: V

S2 Prior Year (With 2017 and\or Future Year Cashflow)

S3 Prior Year - Change of Scope 2017 and\or Future Year Cost\Cashflow)

S4 New - Stand-Alone Project (Current Year Only)

S3 S4 S5 S5 New (On-going or Phased Projects)

Category Code Description

01 Health and Safety C01 Legislated C02 03 State of Good Repair C03

04 Service Improvement and Enhancement C04

Growth Related C05 06 07 Reserved Category 1 C06 Reserved Category 2 C07

Appendix 5

2017 Preliminary Capital Budget with Financing Detail



CITY OF TORONTO

Toronto Paramedic Services Sub-Project Summary

Project/Financin	g		2017	1				Financ	ing				
Priority Project	Project Name	Start Date Completion Date	Cash Flow	Provincial Grants Subsidies	Federal Subsidy	Developmt Charges	Reserves	Reserve Funds	Capital From Current	Other 1	Other 2	Debt	Debt - Recoverable
0 AMB908016	Power Stretchers												
5 1 F	ower Stretchers 2015-2017	01/01/2014 12/31/2018	5,200	0	0	0	0	0	0	0	0	5,200	0
5 3 F	lower Stretchers (Supplemental)	01/01/2017 12/31/2018	1,350	0	0	0	1,000	0	0	0	0	350	0
		Project Sub-total:	6,550	0	0	0	1,000	0	0	0	0	5,550	0
0 AMB908161	Paramedic Services Infrastructure Study			Ì									
1 1F	raramedic Services Infrastructure Study	03/01/2016 12/31/2018	200	0	0	0	0	0	50	0	0	150	0
	·	Project Sub-total:	200	0	0	0	0	0	50	0	0	150	0
1 AMB907827	North West District - Multi-Function Station												
<u> </u>	IW District Multi-Function (FACILITY)	01/01/2014 12/31/2017	2,500	0	0	250	0	0	0	0	0	2,250	0
	,	Project Sub-total:	2,500		0	250	0	0	0	0	0	2,250	
1 AMB907920	Multi-Function Station #2	•											
	Multi-Function Station #2 (FACILITY)	01/01/2017 12/31/2021	600	0	0	0	0	0	0	0	0	600	0
1 210	idit i diletion diation #2 (i AdiETT)	Project Sub-total:	600		0	0	0	0	0	0		600	
0 444000040	Mahila Data Cammunications	r roject oub-total.		l									
2 AMB000137 2 16 N	Mobile Data Communications Mobile Data Communications - 2016	01/01/2016 12/31/2016	200	0	0	0	0	0	200	0	0	0	0
	Nobile Data Communications - 2016	01/01/2016 12/31/2016	1		0	0	0	0	200	0		300	
2 1710	iobile Data Communications - 2017	Project Sub-total:	500	-	0	0	0	0	200	0		300	
		Project Sub-total.	300	l o					200			300	
2 AMB906057		0.1/0.1/00.10.00/00/00/00/0		0			_	_	_				
	Portable Radio Replacements	01/01/2016 09/30/2017		1	0	0	0	0	0	0	0	500	
	Dispatch Console Replacement Imbulance Radio Replacement	01/01/2017 12/31/2018 01/01/2016 07/30/2017			0	0	0	0	0	0	0	550 982	-
2 67	ппригапсе наспо нергасетет		ł	-	0	0	0	0	0	0		2,032	
		Project Sub-total:	2,032]	0	0	0	0	0	0	0	2,032	
3 AMB907921							_	_	_				
	dditional Ambulances (2016)	01/01/2016 12/31/2016		0	0	0	0	0	0	0	0	200	
3 3 A	dditional Ambulances (2017)	01/01/2017 12/31/2017	1	-	0	1,006	0	0	0	0		254	
		Project Sub-total:	1,460	0	0	1,006	0	0	0	0	0	454	0
<u>4</u> <u>AMB906058</u>													
4 6 F	Public Access Defibrillator Replacements	01/01/2017 12/31/2018	ł		0	0	140	0	0	0	0	0	
		Project Sub-total:	140	0	0	0	140	0	0	0	0	0	0
<u>5</u> <u>AMB90709</u> 4	Defibrillator Replacement Purchases												
5 20	efibrillator Replacement Purchases 2015-2017	01/01/2015 12/31/2017	400	0	0	0	400	0	0	0	0	0	0
		Project Sub-total:	400	0	0	0	400	0	0	0	0	0	0

Page 2 of 2

Report P2-1A

Nov-23-2016 11:27:33

(Phase 2) 12-Toronto Paramedic Services

Sub-Project Category: 01,02,03,04,05,06,07 Type: B Sub-Project Status: S2 Type: C Sub-Project Status: S2,S3,S4,S5



CITY OF TORONTO

Toronto Paramedic Services Sub-Project Summary

Project/Fi	nancing			2017														
Priority P	roject Project Name	Start Date	Completion Date	Cash Flow	Provincial Grants Subsidies	Federal Subsidy	Developmt Charges	Reserves	Reserve Funds	Capital From Current	Other 1	Other 2	Debt	Debt - Recoverable				
<u>5</u> <u>AMB</u>	907787 Medical Equipment Replacement Program																	
5	5 Medical Equipment Replacement - 2016	01/01/2016	12/31/2016	100	0	0	0	100	0	0	0	0	(0				
5	6 Medical Equipment Replacement - 2017	01/01/2017	12/31/2017	330	0	0	0	330	0	0	0	0	(0				
		Project Sub	o-total:	430	0	0	0	430	0	0	0	0		0 0				
Program	Total:			14,812	0	0	1,256	1,970	0	250	0	0	11,330	5 0				

Status Code Description

S2 Prior Year (With 2017 and\or Future Year Cashflow)

S3 S3 Prior Year - Change of Scope 2017 and\or Future Year Cost\Cashflow)

S4 S4 New - Stand-Alone Project (Current Year Only)

S5 S5 New (On-going or Phased Projects)

Category Code Description

Health and Safety C01 01 Legislated C02

03 State of Good Repair C03

04 Service Improvement and Enhancement C04

Growth Related C05 05 Reserved Category 1 C06 Reserved Category 2 C07

Appendix 6

Reserve / Reserve Fund Review

Reserve / Reserve Fund – Program Specific (\$000s)

					,000	-									
			Contributions / (Withdrawls)												
		Projected Balance											2017 - 2026 Total		
	Project / SubProject Name and	as at Dec	2017	2018	2019	2020	2021	2022	2023	2024	2025	2026	Contributions		
Reserve / Reserve Fund Name	Number	31, 2016 *	Budget	Plan	Plan	Plan	Plan	Plan	Plan	Plan	Plan	Plan	/ (Withdrawls)		
Equipment Reserve (XQ1019)	Beginning Balance	819	819	774	1,469	2,564	3,659	4,754	2,289	(176)	(26)	124			
	Withdrawls (-)														
	Medical Equipment														
	Replacement		(330)	(330)	(330)	(330)	(330)	(350)	(350)	(375)	(375)	(375)	(3,475)		
	Replacement of Defibrillators							(2,640)	(2,640)				(5,280)		
	Power Stretchers -		(1,000)	(400)									(1,400)		
	Replacement of Power							(1,600)	(1,600)	(1,600)	(1,600)	(1,600)	(8,000)		
	Public Access Defibrillator		(140)										(140)		
	Total Withdrawls		(1,470)	(730)	(330)	(330)	(330)	(4,590)	(4,590)	(1,975)	(1,975)	(1,975)	(18,295)		
	Contributions (+)														
	Interest Income		1,425	1,425	1,425	1,425	1,425	2,125	2,125	2,125	2,125	2,825	18,450		
	Total Contributions		1,425	1,425	1,425	1,425	1,425	2,125	2,125	2,125	2,125	2,825	18,450		
Total Reserve Fund Balance at '	Year-End	819	774	1,469	2,564	3,659	4,754	2,289	(176)	(26)	124	974	155		

^{*} Based on the 2016 Q3 Variance Report

			Contributions / (Withdrawls)											
Reserve / Reserve Fund Name	Project / SubProject Name and Number	Projected Balance as at Dec 31, 2016 *	2017 Budget	2018 Plan	2019 Plan	2020 Plan	2021 Plan	2022 Plan	2023 Plan	2024 Plan	2025 Plan	2026 Plan	2017 - 2026 Total Contributions / (Withdrawls)	
PS Development Charge	Beginning Balance	1,677	1,677	1,722	2,988	4,079	859	767	2,139	3,338	4,214	3,696		
Reserve (XR2119)	Withdrawls (-)													
	NW District Multi-function													
	Station		(250)										(250)	
	Additional Ambulances (2017-													
	2019)		(1,006)	(57)									(1,063)	
	Multi-function Station #2													
	(LAND & Facility)				(250)	(4,570)	(1,455)						(6,275)	
	Multi-function Station #3													
	(LAND & Facility)									(500)	(1,945)	(4,352)	(6,797)	
	Ambulance Post Program								(200)	(51)			(251)	
	Total Withdrawls		(1,256)	(57)	(250)	(4,570)	(1,455)	-	(200)	(551)	(1,945)	(4,352)	(14,636)	
	Contributions (+)													
	Interest Income		1,301	1,323	1,341	1,350	1,363	1,372	1,399	1,427	1,427	1,427	13,730	
	Total Contributions	-	1,301	1,323	1,341	1,350	1,363	1,372	1,399	1,427	1,427	1,427	13,730	
Other Program/Agency Net Wit	hdrawls (-) and Contributions (+)													
Total Reserve Fund Balance at '	Year-End	1,677	1,722	2,988	4,079	859	767	2,139	3,338	4,214	3,696	771	(906)	

^{*} Based on the 2016 Q3 Variance Report