Office of the Lobbyist Registrar

Recommended 2019 Operating Budget and 2019-2028 Capital Budget & Plan

Budget Briefing to Budget Committee





Overview and Highlights

2019-2021 Lobbyist Registrar-Recommended Operating Budget and Plan

2019-2028 Lobbyist Registrar-Recommended Capital Budget and Plan







Office Overview



The Office of the Lobbyist Registrar (OLR)

The Office of the Lobbyist Registrar regulates lobbying activity in the public interest. The OLR is an independent office of the City and reports directly to City Council. The OLR has a legislative mandate to ensure the public disclosure of lobbying activities and adherence to the Lobbyists' Code of Conduct. We:

- a. maintain an online registry of lobbyists and lobbying activities that may be searched;
- b. provide guidance, opinions and interpretation of the Lobbying By-law (Bylaw);
- c. strive to make the lobbying process more efficient and open;
- d. ensure that lobbyists comply with the Registry system and Code of Conduct; and
- e. investigate alleged breaches of the By-law, and where required bring enforcement proceedings.

Lobbyist Registry

Inquiries and Investigations



Lobbyist Registry

Purpose:

Ensure openness and transparency of lobbying communication for the public to know who the lobbyists are, what the communications are about, and which public office holders are being lobbied.

Action:

- Provide advice and interpretation.
- Maintain the Registry.
- Review, verify and approve registrations and updates.
- Monitor compliance with registration and reporting requirements.
- Develop and deliver information, training, and outreach programs and materials.
- Participate in the OLR's website projects.

Inquiries and Investigations

Purpose:

Ensure compliance with the By-law.

Action:

- Promote compliance through training and outreach.
- Provide advanced assessments/opinions on fact specific scenarios.
- Perform environmental scans to anticipate future contraventions and conduct judicious interventions where possible to prevent such harm.
- Anticipate, develop and coordinate the release of timely reminders.
- Conduct preliminary assessments of alleged contraventions and make recommendations as to whether to conduct inquiries or investigations.
- Conduct inquiries and investigations and where substantiated provide recommendations as to penalty.
- Develop policies and procedures to support the OLR inquiry and investigation processes.
- Conduct periodic reviews of the By-law and propose amendments as necessary.
- 5 Draft interpretation and advisory bulletins.





Budget Highlights



Our Experience & Success



- 1. 76,027 registration transactions have been processed since 2010.
- 2. The Lobbyist Registry recorded 1,835 active lobbyist registrations and 2,702 active subject matter registrations at the end of 2018.
- 3. A total of 11,404 registration transactions were processed in 2018.
- 4. 230 consultations/pieces of advice were provided to stakeholders and 12 advance opinions were given by Inquiries and Investigations in 2018.
- 5. Since 2011, OLR has provided 25 investigative reports to Council.
- 6. The OLR has published 4,507 posts on social media regarding best practices and By-law compliance since the office expanded its use in multiple platforms in 2017.
- 7. The OLR has received an estimated 21,544 calls since the office was established



- The delivery of timely and accurate services is at risk from the Lobbyist Registry. The number of registration transactions processed annually by our office has increased by 367% since 2010. However, the current staff complement has not changed since 2009.
- 2. Outreach activities, the provision of advanced opinions and consultations are being performed at the detrimental cost to formal investigations.
- 3. Inquiries and Investigation's capacity to take on new matters is restricted and there are delays in the length of the investigative process.
- 4. The increased complexity of legal issues and recent expansion of the OLR's enforcement powers require adequate resources.
- 5. The execution of a technology upgrade to the Registry system will require permanent dedication of Lobbyist Registry staff resources.
- 6. Without the resources requested, the OLR cannot guarantee that it can meet its mandate and the public may lose confidence in the OLR's ability to provide oversight.

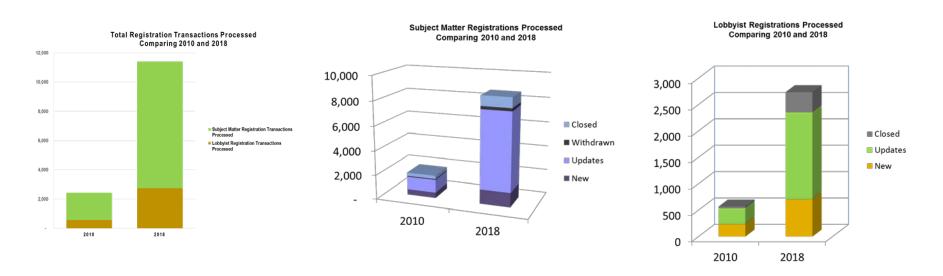


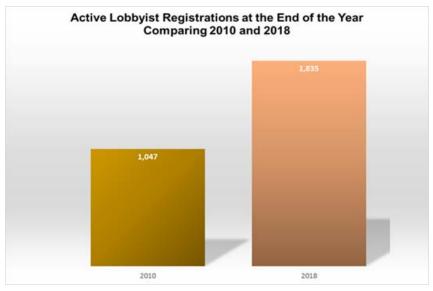
- 1. Additional monetary resources for Inquiries and Investigations will enable it to keep pace with complex cases in a timely manner.
- 2. Additional money for external legal advice and for a junior counsel position will ensure that the utmost due diligence be taken, given the contentious nature of investigations and the possibility of judicial review.
- 3. These enhancements will enable compliance and therefore decrease investigations and prosecutions. This will alleviate demand on the Investigations Unit's already limited resources. Therefore the amount of time an investigation is completed will be reduced.
- 4. The additional Lobbyist Registry & Stakeholder Outreach Advisor will enable the Registry Unit to continue to deliver timely and accurate services to the public and lobbyists.
- 5. With these resources, the Lobbyist Registry will provide the public with the tools for transparency and civic engagement that are mandated by City Council.

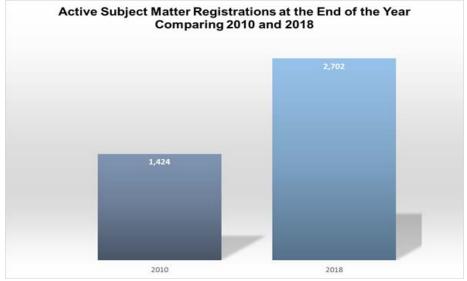


Key Service Performance Measures











Without the enhancements:

- 1. Timely, accurate and efficient services to the public will be compromised.
- 2. Keeping pace with complex investigation cases in a timely manner, with appropriate responses will be compromised.
- There is a risk of decreased compliance with the disclosure requirements in the By-law.
- Transparency, Civic Participation, Accountability and Accessibility will be diminished.
- 5. The OLR cannot guarantee that City Council's legislative amendments which expanded the office's enforcement powers will be optimized as intended.
- 6. Without with resources requested, the OLR cannot guarantee that it can meet its mandate.
- 7. The public may lose confidence in the OLR's ability to provide oversight.





Operating Budget Overview

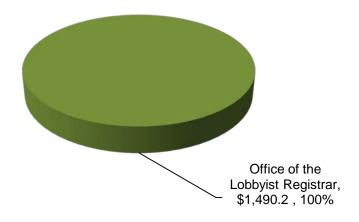


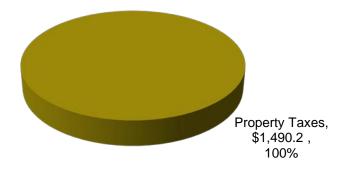
2019 Lobbyist Registrar-Recommended Operating Budget By Program and Funding Source



Where the Money Goes \$1.490 Million

Where the Money Comes From \$1.490 Million







2019 Lobbyist Registrar-Recommended Net Operating Budget vs 2018



	2	2018		2019			
(In \$000s)	Budget	Projected Actual*	Base	New / Enhanced	Total Lobbyist Registrar- Recommended Budget	Chai	nges
Office of the Lobbyist Registrar	\$	\$	\$	\$	\$	\$	%
							-
Gross Expenditure	1,202.5	1,196.1	1,235.1	255.1	1,490.2	287.7	23.9%
Revenue		(8.6)			0.0	0.0	-
Total Net Expenditures	1,202.5	1,187.5	1,235.1	255.1	1,490.2	287.7	23.9%
Approved Positions	8.3	8.0	8.3	2.0	10.3	2.0	24.2%
* Year-End Projection Based on Q3 2018 Variance Report							



Office of the Lobbyist Registrar	Total Ch	anges
(In \$000s)	\$	Position
Base Expenditure Changes		
Inflationary Factors	1.9	
Salaries & Benefits	26.4	
Other Base Expenditure changes	4.3	
Base Revenue Changes		
Service Changes		
	32.6	



New / Enhanced Services



		2019			ncrement	al Impact	
				2020	Plan	2021 Plan	
Office of the Lobbyist Registrar (\$000s)	Gross	Net	Position	Net	Position	Net	Position
Statutory Education & Outreach Requirements	95.5	95.5	1.0	29.6	0.0	2.7	0.0
Statutory Investigation & Legal Requirements	159.6	159.6	1.0	35.6	0.0	4.2	0.0
Total	255.1	255.1	2.0	65.2	0.0	6.9	0.0





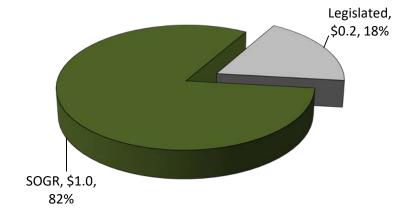
Capital Budget Overview

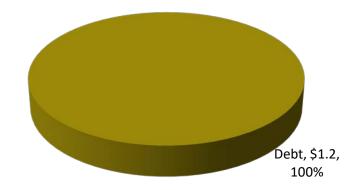


2019-2028 Lobbyist Registrar-Recommended **Capital Budget & Plan**



Where the Money Goes \$1.165 Million Where the Money **Comes From** \$1.165 Million

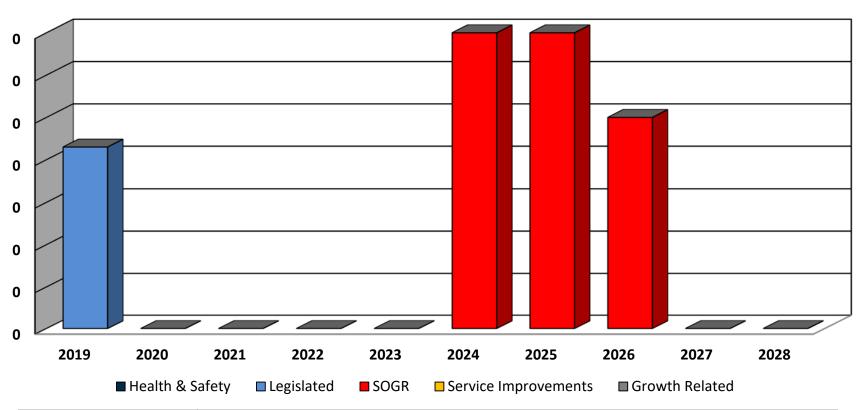






2019 - 2028 Lobbyist Registrar-Recommended Capital Budget & Plan by Project Category





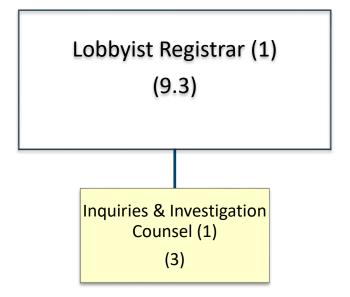
	2019	- 2028 Lol	bbyist Re	gistrar-R	ecommen	ded Capi	tal Budge	et and Pla	n by Cate	gory
\$ Million	2019	2020	2021	2022	2023	2024	2025	2026	2027	2028
Health & Safety	0.0	0.0	0.0	0.0	0.0	0.0	0.0	0.0	0.0	0.0
Legislated	0.2	0.0	0.0	0.0	0.0	0.0	0.0	0.0	0.0	0.0
SOGR	0.0	0.0	0.0	0.0	0.0	0.4	0.4	0.3	0.0	0.0
Service Improvements	0.0	0.0	0.0	0.0	0.0	0.0	0.0	0.0	0.0	0.0
Growth Related	0.0	0.0	0.0	0.0	0.0	0.0	0.0	0.0	0.0	0.0



Operating Appendices

2019 Organizational Chart for Office of the Lobbyist Registrar





Budget	Category	Senior Management	Management with Direct Reports	Management without Direct Reports / Exempt Professional & Clerical	Union	Total
Operating	Permanent	1.0	1.0	8.0		10.0
	Temporary			0.3		0.3
Capital	Permanent					0.0
	Temporary					0.0
Total	Total	1.0	1.0	8.3	0.0	10.3



Staffing Trend (Excludes Capital Positions)







Vacancy Analysis

		2016			2017		2018					
Agency Name	# of Vacancies	Vacancies % of Total Approved Position		# of Vacancies	Vacancies % of Total Approved Position	Approved Position	# of Vacancies as at Sept 30	# of Vacancies Projections to Dec 31	Vacancies % of Total Approved Position	Approved Position		
Operating	0.3	3.0%	8.3	0.3	3.0%	8.3	0.3	0.3	3.0%	8.3		
Capital												
Total	0.3	3.0%	8.3	0.3	3.0%	8.3	0.3	0.3	3.0%	8.3		



2019 Key Complement Changes



	2018	2019 Complement Changes									
Office of the Lobbyist Registrar	Approved Staff Complement	Impost	Operating Impacts of Capital Projects	Capital Project Delivery	Base Changes	Efficiencies	Sarvica	Total 2019 Base Budget		Total 2019 Staff Recommended Budget	3 3
Operating	8.3							8.3	2.0	10.3	2.0
Total complement	8.3							8.3	2.0	10.3	2.0



2019 Key Complement Changes



Category	Description
Base Changes	Not applicable.
Efficiencies	Not applicable
New / Enhanced Services	 Statutory Education & Outreach Requirements – one permanent Lobbyist Registry & Stakeholder Outreach Advisor position to provide training and support for registrants to achieve compliance, and facilitate ongoing registrations as required by the By-law. Statutory Investigation & Legal Requirements – one permanent Junior Counsel position to ensure that the Investigations Unit can continue to be effective in supporting compliance.



Operating Budget Variance

2017 Variance								18 YTD er 30 Vari	2018 YE Projection Variance								
Accountability Office	Gro	oss	Ne	Net		et Aler		Gro	oss	Net		Alert	Gro	oss	s Net		Alert
In \$ Millions	\$	%	\$	%		\$	%	\$	%		\$	%	\$	%			
Office of the Lobbyist Registrar	(0.060)	(5.2%)	(0.060)	(5.2%)	G	(0.054)	(6.4%)	(0.063)	(7.4%)	G	(0.006)	(0.5%)	(0.015)	(1.2%)	G		
I Not Varianco	Year End	G	R			Year-to-Date	G	Ŷ	R		Year End	G	R				
		<=100%	> 100%	-		·	85% - 105%	0% -85%	>105%	-		<=100%	> 100%	-			



2019 Lobbyist Registrar-Recommended Operating Budget Changes

(In \$000s)	\$	otal Positions
(40000)	+	- Collidii
2018 Council Approved Operating Budget (Net)	1,202.5	8
Base Expenditure Changes		
Prior Year Impacts		
Other Prior Year Impacts	(9.7)	
Economic Factors		
Divisional Economic Factors	1.9	
Salaries and Benefits		
COLA	11.2	
Progression Pay	20.4	
Benefits adjustments	4.5	
Other Base Expenditure Changes		
Other Base Changes	4.3	
Sub-Total Base Expenditure Changes	32.6	
Base Revenue Changes		
Sub-Total Base Revenue Changes		
Service Changes		
Sub-Total Service Changes		
Total Base Changes	32.6	
New & Enhanced Services		
Statutory Education & Outreach Requirements	95.5	
Statutory Investigation & Legal Requirements	159.6	
Sub-Total New & Enhanced Services	255.1	2
Total 2019 Lobbyist Registrar-Recommended Operating Budget (Net)	1,490.2	10



		2020 - Inc	remental l	ncrease		2021 - Incremental Increase					
Office of the Lobbyist Registrar Description (\$000s)	Gross	Revenue	Net	% Change	Position	Gross	Revenue	Net	% Change	Position	
Known Impacts:											
Prior Year Impact											
Annualization of 2019 Service Efficiencies											
Annualization of 2019 Service Changes											
Annualization of 2019 New/Enhanced	65.2		65.2	4.4%		6.9		6.9	0.4%		
Other Prior Year Impacts											
Salaries and Benefits											
COLA & Progression Pay	8.2		8.2	0.5%		14.0		14.0	0.9%		
Other Adjustments	6.6		6.6	0.4%		4.7		4.7	0.3%		
Other Base Changes (specify)											
Economic Factors	2.0		2.0	0.1%		2.1		2.1	0.1%		
IDC/IDR Changes											
Volume Changes											
Contributions to Reserves											
Other Base Changes											
Sub-Total	82.0		82.0	5.5%		27.8		27.8	1.8%		
Anticipated Impacts:											
Anticipated Impacts (Base)											
Anticipated Service Changes											
Anticipated New / Enhanced											
Other (specify)											
Sub-Total											
Total Incremental Impact	82.0		82.0	5.5%		27.8		27.8	1.8%		







TORONTO

TORONTO

TORONTO

TORONTO

TORONTO

TORONTO

TORONTO

TORONTO

TORONTO

TORONTO