# IE8.6 - Attachment 5

## **Attachment 5: Key Findings from the Ipsos Public Affairs Survey**

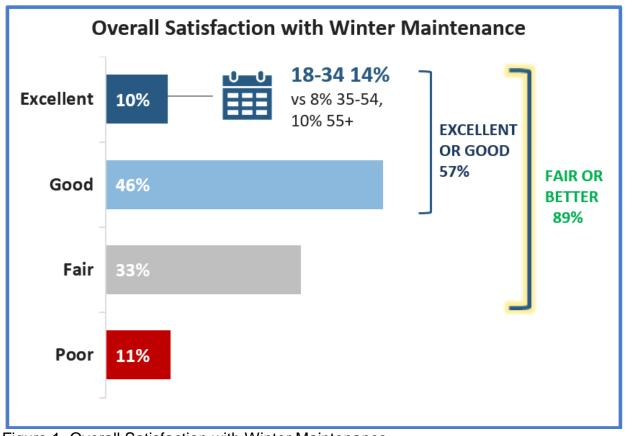


Figure 1. Overall Satisfaction with Winter Maintenance

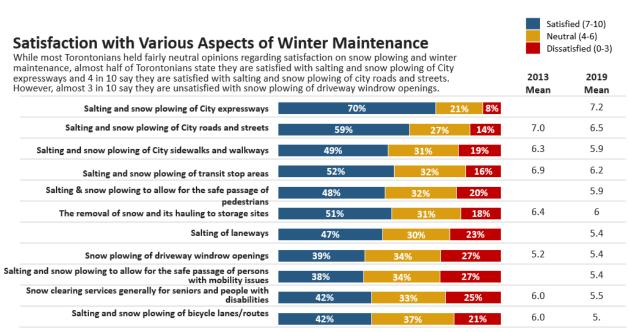


Figure 2. Satisfaction with Various Aspects of Winter Maintenance

### **Expectations & Priorities: Improvement Priorities**

When asked about their winter maintenance and snow plowing priorities, Torontonians emphasized the speed of snow plowing from sidewalks (43%) and the speed of snow plowing from streets and roads (39%).

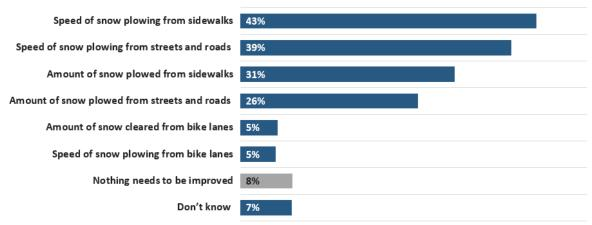


Figure 3. Expectations & Priorities: Improvement Priorities

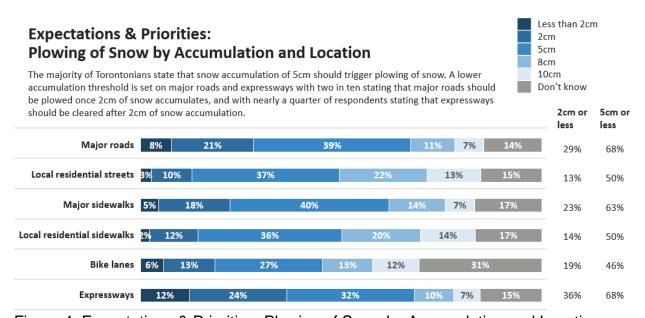


Figure 4. Expectations & Priorities: Plowing of Snow by Accumulation and Location

#### **Knowledge of City of Toronto Snow Plowing Policies**

Torontonians feel generally less knowledgeable about snow plowing policies with 43% stating that they know only a little about the City's Winter Service levels and policies and 17% stating they are not at all knowledgeable about policies. Importantly, those that are more knowledgeable about the City's snow plowing policies are significantly more likely to rate winter maintenance services as excellent.

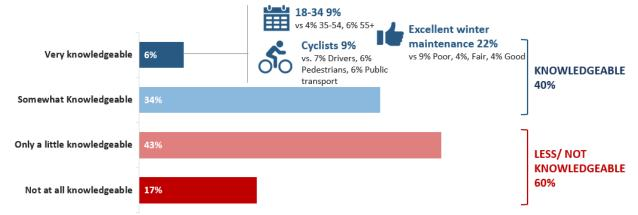


Figure 5. Knowledge of City of Toronto Snow Plowing Policies

## Support for Snow Removal on Residential Streets with Parking

There is overwhelming support among Torontonians who park on residential streets (96%) for a service that would remove snow from streets and roads where residents use on-street parking.

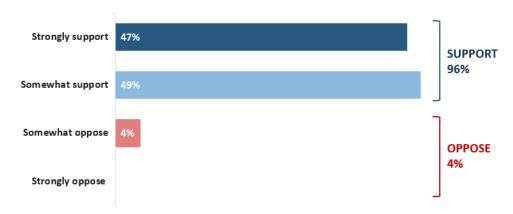


Figure 6. Support for Snow Removal on Residential Streets with Parking