

Event Manual

City of Toronto

Nathan Phillips Square 416-395-1304 <u>BookingNPS@toronto.ca</u> www.toronto.ca/nps

Important Announcement

As a unique heritage building and major transit hub, guidelines have been put in place to ensure the safety of the general public and maintain the stature and historic integrity of the square.

The City is committed to working with event organizers to mitigate and evaluate options for future COVID -19 recovery planning.

This Event Manual is a central location for all **Municipal Bylaws**, policies and procedures related to the Square and its use.

It is a comprehensive Manual, although it cannot address every possible question or topic.

For additional advice and guidance on planning your special event at Nathan Phillips Square and your responsibilities as an Event Organizer, we encourage you to contact:

> Shalini Srivastava, Supervisor Event Support 416-395-1304; <u>BookingNPS@toronto.ca</u>

Please be advised that if an event permit is issued, third party permit holders and organizers are required to comply with all applicable legislation, orders or directives issued by the Province or public health officials, including provincial regulations issued under the <u>Reopening Ontario (A</u> <u>Flexible Response to COVID-19) Act, 2020.</u>

In addition, all third-party event organizers must also comply with local public health guidance on COVID-19, including but not limited to <u>COVID-19 Guidance for Indoor and Outdoor Events</u> and <u>Gatherings</u> issued by Toronto Public Health.

The issuing of permits will be conditional on adherence to restrictions that remain in place.

Thank you.



www.toronto.ca/nps

Contents

Important Announcement	2
Section 1: Eligibility and Condition for Approval	5
(a): Eligibility	
(b): Condition for Approval	
Section 2: Guidelines/Regulations to Consider When Planning an Event	8
(a): Event Permit	
(b): Cancellations/Inclement Weather	
(c): Service Fee	
(d): Payment Schedule	
(e): Mandatory Events Lead	
(f): Washroom Requirements	9
(g): First Aid Requirements	
(h): Security Plan	10
(i): Emergency Action Plan/Risk Assessment	
(j): Waste Diversion	
(k): Wireless Internet	
(I): Vendors/Sponsors	
(m): Food Vendors	
(n): Load In/Load Out	11
(o): Parking	
(p): Promoting the Event	
(q): Event Insurance	
(r): Event Day	12
Section 3: By-Laws and Polices Governing Nathan Phillips Square	14
(a): Accessibility	
(b): Alcoholic Beverages	
(c): Animals	
(d): Adhesives	
(e): Balloons	
(f): Beauty Pageants	
(g): Building Permit	15
(h): Carnival Rides	15
(i): Cannabis/Smoking	
(j): Drones	16
(k): Electrical Outlets Availability	10
(I): Filming	
(m): Fund Raising	47
(n): Gaming and Lottery Licenses	17
(o): Music License Fees	
(p): Noise By-law	
(q): Open Flame	
(r): Plastic Water Bottles	
(s): Personal Protective Equipment (PPE)	
(t): Sale or Distribution of Literature, Merchandise & Publications	18
(u): Signage	
(v): Theft/Loss of Items	
Section 4: Electrical Safety Requirements	20
Appendix A: Electrical Outlets Map	
Electrical Safety Requirements	21

Section 1: Eligibility and Condition for Approval



Section 1 (a): Eligibility

Nathan Phillips Square permit applicants are required to meet all of the following criteria to have their application considered:

- The applicant must be a registered non-profit or charitable organization;
- The event must service or benefit the residents of the City of Toronto;
- The event must be open to the public and free of charge;
- The event and applicant must meet the requirements of the City of Toronto Non-Discrimination Policy, Save and Hold Harmless Clause

Section 1 (b): Conditions for Approval

- The ability to hold special events in Toronto remains conditional on restrictions on mass gatherings set out by the City;
- Should events be permitted to take place, organizers will be responsible for submission of operational plans to the permit-issuing body, and monitoring of on-site operations in a manner that maintains compliance with all Public Health guidelines and best practices;
- The event must be open to the public and free of charge;
- The minimum expected attendance for public holiday and weekend events is 2,000 people per day;
- The event is deemed to raise the City's profile, support its arts and culture;
- Incorporates original and/or innovative programming, adds economic benefit to Toronto from a tourism perspective, and/or has a demonstrated benefit to the community;
- The event does not endorse views and ideas that are likely to promote discrimination, contempt, or hatred for any person on the basis of race, national or ethnic origin, citizenship, religion, age, sex, marital status, family status, sexual orientation, disability, political affiliation, economic status, or level of literacy;
- The event does not interfere with normal business conducted by staff or with activities in the immediate area;
- The event does not conflict with any applicable laws, City by-laws or policies;
- The event organizer ensures that all regulatory approvals are obtained (i.e. alcohol, lottery license, etc.);
- Once the initial review of the Application has been completed, the date will be confirmed through a "Confirmation of Use". This "Confirmation Use" is a "Conditional Approval" for the event to take place;
- At this point, you are free to begin advertising your event;
- The Event Support Supervisor will continue to work with you throughout the process and will be available to guide you and answer any questions you may have;
- If, at any point, up to and including the day of your event, you fail to receive the required permits and licenses or fail any required inspections, all or a portion of your event may be cancelled by the General Manager, Economic Development and Culture;
- Contravention of by-laws, policies, regulations and rules governing the Square will also result in immediate termination of event activities and will jeopardize future requests.

Please note: Submitting an application does NOT imply that your event is approved or that your proposed date is confirmed.

back to content

Section 2: Guidelines/Regulations to Consider When Planning an Event



Page 6 | 23

Event Organizers will be responsible for submission of operational plans to permit-issuing body and monitoring of on-site operations in a manner that maintains compliance with all Public Health guidelines and best practices.

The operational plan shall consist of the following requirements:

- General overview and written plan of the model;
- A physical distancing plan including accurate site diagram;
- A cleaning/disinfection and personal protection equipment (PPE) plan;
- A food safety plan;
- A complete list of vendors and their products;
- Approved Public Health protocols with their vendor and patrons;
- Conduct entrance screenings for staff, vendors and patrons which includes wellness check, hand sanitization requirement, reminder of physical distancing.

Before filling out your application, please review these Guidelines/Regulations and note those that apply to your event.

All listed requirements must be met:

- All event activities must be approved and included on the final production schedule;
- Any unapproved activities will be removed from site at the organizer's expense;
- The following list outlines the most common event activities that require additional approvals. These approvals may involve other City departments and can take several weeks to process. This list is not meant to be exhaustive; all activities must be discussed in advance with the Event Support Supervisor;
 - ✓ Food vendors /cooking demonstrations,
 - ✓ Inflatables/amusement rides,
 - ✓ Raffles,
 - \checkmark Alcohol,
 - ✓ Use of open flame and pyrotechnics,
 - ✓ Building structures,
 - ✓ Noise exemptions,
 - ✓ Music licenses.



Section 2 (a): Event Permit

the mandatory information has been provided;

Section 2 (b): Cancellations/Inclement Weather

www.toronto.ca/nps

- cost to the Event Organizer if City staff are required to support the production of the
- event. Please see the following for more information: Click Here;
- Staffing fees estimates are based on information submitted in the original application;
- As events grow and develop, fees may change depending on the services/hours the Event Organizer requests;
- Staffing fees: Click Here. Staffing fees will be increased yearly based on the annual rate of inflation in order to ensure full cost recovery.

Cancellation:

Please be advised that notice of event revisions or cancellation less than 48 business hours (Monday to Friday from 8:30am to 4:30pm) prior to the event date will result in full charge backs for all staff hours and any operating costs as stated in the agreement

Section 2 (d): Payment Schedule

Section 2 (c): Service Fee

- Staffing fee along with the refundable security deposit to be submitted 1 week before the event:
- The refundable security deposit, will be returned once it has been determined that no damage has been done to the site; this typically takes 3 - 4 weeks.

Section 2 (e): Mandatory Events Lead

The Event Organizer must assign a member of their group to the following key positions:

 Lead On Site Coordinator – responsible for all decision making on site during the event:

back to content

Outdoor festivals and events are, by their nature subject to inclement weather;

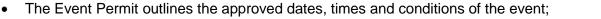
terms and conditions of the Permit may result in the City cancelling the event.

• In the case of rain, a performance can continue if it is safe for both the performers and equipment to do so;

Service Fees and Refundable Security Deposit specific to the event will be sent once all

 All fees, charges, and conditions of use will be issued by the Event Support Supervisor; Failure to return signed Event Permit prior to the start of the event or to comply with the

- In the case of thunder and/or lightning, the Technical Supervisor/Event Support Supervisor is required to shut down the stage to reduce the risk of being hit by lightning;
- Once 30 minutes have passed without hearing thunder or seeing lightning, will the Technical Supervisor/Event Support Supervisor will advise the stage crew to re-open the stage;
- If the Event Organizer cancels the event or reduces the hours of the event for any reason, including inclement weather, the Event Organizer remains responsible for 100% of costs incurred.



back to content

Page 8 | 23

There are no Application or Permit Fees to book Nathan Phillips Square, however there are eligibility requirements and City Council mandated Cost Recovery Fees, applied at a

back to content

- Vendor Coordinator responsible for all vehicles entering and leaving the site and controlling traffic onsite;
 - must direct vehicles/vendors to their locations and ensure they are setting up safely and within guidelines;
 - must have several volunteers assisting in guiding vehicles to their proper location;
- Stage Coordinator responsible for providing information required to run the stage on the day of the event;
 - ✓ stage plots and input list for each performance,
 - ✓ run of show, including screens, copies of show related content etc.,
 - ensuring every person who will be onstage or backstage understands and signs the Code of Conduct,
 - ✓ acts as sole stage liaison with the technical staff,
 - ✓ remains on site until the stage has been closed down.
- Volunteer Coordinator responsible for supervising volunteers;
- Screen Content Coordinator responsible for providing digital screen content.
- During the event, the Event Organizer must have staff or volunteers who are responsible for:
 - ✓ setting up any tables, chairs, booths;
 - ✓ assisting with traffic control onsite during load in / load out;
 - ✓ answering inquiries from the general public about the event.
- Ensure adequate staffing/volunteers to manage the overall outdoor program. Duties involve:
 - ✓ managing capacity,
 - ✓ line-ups,
 - \checkmark traffic flow,
 - ✓ reminding customers to physical distance and/or dealing with other event related issues

Section 2 (f): Washroom Requirements

- Events with expected attendance of under 1000 can be accommodated by the existing;
- Indoor and outdoor washroom facilities at City Hall and public washrooms on the square;
- Events with expected attendance of over 1000 must arrange for portable washroom facilities including wheelchair accessible and hand washing stations;
- Location of portable washroom facilities must be clearly marked on the final site plan and submitted for approval.

Washroom Timings:

Public washroom facilities on the Square: 8:30am-10:30pm Washrooms inside City Hall: Monday to Friday: 7:30am-9:30pm Saturday, Sunday and all Holidays: 8:00am-6:00pm

Section 2 (g): First Aid Requirements

- The Event Organizer is responsible for providing a highly visible first aid station/s as part of the event;
- Certified first aid attendant/s must be present.

back to content

Section 2 (h): Security Plan

- Event Organizers must submit their Security Plan along with the Production Schedule for review:
- The Security Plan must provide identification of high risk areas:
 - \checkmark stage during a popular performance;
 - ✓ types of guards patrolling (e.g. Private/Toronto Police Pay Duty Officers);
 - ✓ times and route of patrols, and a list of artists performing at the event;
 - ✓ overnight security (two guards, minimum) is mandatory for events where the main stage is to be left set up overnight.

City of Toronto's Corporate Security will facilitate and support events taking place on Nathan **Phillips Square**

Section 2 (i): Emergency Action Plan/Risk Assessment

- Public safety is an important element of special event planning;
- The City of Toronto recommends that organizers ensure their event designs include various methods for mitigating and managing risks associated with their event;
- The Emergency Action Plan form is designed to assist special event organizers in developing plans to respond to any emergency situations that may occur during their event, and how to link into the City of Toronto's Emergency Response Structure.
- Event Organizer must complete the <u>Online Form.</u>

Section 2 (j): Waste Diversion

- In order to comply with City Council's Waste Diversion Policy, the organization signing the contract must agree to removal of grey waste water from site;
- Non-compliance with these regulations may result in future requests for event space in City facilities being denied to the applicant.

Section 2 (k) Wireless Internet

Wireless network/Wi-Fi is not available on the square

Section 2 (I): Vendors/Sponsors

- The Event Organizer MUST submit a draft vendor and sponsors list 30 days prior to the event and a final vendor list ten days before the event;
- All Vendors MUST comply with guidelines, by-laws and rules governing Nathan Phillips Square;
- Vendors are expected to conduct themselves in a professional manner and treat members of the public and City staff in a courteous and respectful manner;
- Follow Public Health Guidelines for Indoor and Outdoor Events & Gathering

Section 2 (m): Food Vendors

- Follow Public Health Guidelines for Indoor and Outdoor Events & Gathering
- Only propane barbecues are permitted;
- A portable fire extinguisher is on hand at all cooking activities and requires that barbecues be located at least three (3) meters from any structure (i.e. tents, buildings, etc.;

www.toronto.ca/nps

back to content

Page 10 | 23

www.toronto.ca/nps

Page 11 | 23

back to content

- Section 2 (p): Promoting the Event City of Toronto Festivals & Events Calendar, attracts over 1 million visits directly and is a
 - free database feeding numerous independent event calendars and media outlets;
 - Submit your event in order to benefit from this calendar/database CLICK HERE

Section 2 (g): Event Insurance

- A certificate of insurance in the amount of \$2 Million or \$5 Million per occurrence as the City requires must be provided to Event Support Supervisor prior to permit issuance;
- The insurance policy must add the City of Toronto as an additional insured and contain a cross liability clause, a severability of interests' clause and cannot call into contribution any other insurance available to the City of Toronto;
- In addition, the policy must not be cancelled or amended without the prior written consent of the Event Support Supervisor.

back to content

- will be immediately notified to step in to provide guidance to Event Organizers; • At the end of the event, the Event Supervisor/Corporate Security will notify the organizer when the site is clear enough of patrons to allow vehicles to come back on site to tear

- The Event Organizer must send an email proof to Event Support Supervisor that all application/s have been submitted to Public Health at least 15 days prior to the event CLICK HERE for Food Safety at Special Events

Event Organizers will be charged for additional cleaning if vendors leave grease behind

If the cage is not provided the tank/cylinder must be shifted off the square at the end of

• No cylinder/s can be stored in the parking garage as they would be confiscated; All food vendors MUST bring grease mats to put down under all food preparation

• One staff person must always be onsite with a valid food handler's certificate.

Extra propane tanks/cylinders must be stored in a locked up cage;

Section 2 (n): Load In/Load Out

appliances (bbg's, etc);

in their food preparation area;

the day and brought in the next morning;

- Vendor load in and load out must be managed by the Event Organizer in a safe manner with security/volunteer persons;
- Corporate Security guards are responsible for every vehicle they allow onsite;
- Each vehicle must be accompanied by a safety volunteer that will walk the vehicles to its' unloading zone;

The Event Organizer's onsite liaison supervises both load in and load out; In the event the liaison feels that safety is being compromised, the Corporate Security

down and load out; • It is the organizer's responsibility to ensure safety on site at all times.

will be allowed on site during an event.

HERE FOR GREEN P PARKING

Section 2 (o): Parking • All vehicles must be off the square 1 hour prior to the start of the event and NO vehicles


back to content

back to content

Underground Green P Parking is available for vendors and patrons parking. CLICK

Section 2 (r): Event Day

- The Event Organizer must be the first person on site on event day and conduct a preevent walk-through;
- This walk-through will detail any pre-existing conditions the Event Organizer will not be held responsible for;
- A post-event walk-through by Event Support Supervisor/Corporate Real Estate Management staff will be scheduled to assess clean-up and/or damage and to ensure that all conditions and requirements outlined in the Event Permit were adhered to;
- The evaluation will be kept on file by Event Support Supervisor;
- The Event Organizer is responsible for being present for the delivery of all event components such as tents, portable washrooms, fencing/barricades etc;
- Contact information, delivery and pick up times must be included in production schedule.



Section 3: BY-LAWS AND POLICIES GOVERNING NATHAN PHILLIPS SQUARE



www.toronto.ca/nps

Page 13 | 23

Section 3 (a): Accessibility

"Accessibility for Ontarians with Disabilities Act" (AODA – Provincially mandated and adopted by Council)

- Event Organizer should provide an accessible environment for all visitors to the event. including: designated entertainment viewing areas;
- The City of Toronto supports the goals of the Accessibility for Ontario with Disabilities Act (AODA) CLICK HERE encourages all event planners to make their events as accessible as possible to all members of the public.

Section 3 (b): Alcoholic Beverages

- To serve/sell alcohol in Toronto you need a liquor licence from the Alcohol and Gaming Commission of Ontario. CLICK HERE
- Depending on the type of licence you require you may also need additional;

 Documentation from the City of Toronto to support your licence application to the AGCO. There are 2 types of temporary licences that may be required as part of your event:

- ✓ Special Occasion Permit (SOP)
- ✓ Temporary Extensions (e.g. patios or hours)

To determine which permit your event requires, please refer to types of SOP – CLICK HERE If you are directly or indirectly selling alcohol, not using a Catering Endorsement, along with your SOP application you must submit a letter from City Clerks declaring that the event is an "Event of Municipal Significance" CLICK HERE for City of Toronto Municipal Alcohol Policy

Section 3 (c): Animals

- City of Toronto Animal Services, part of Municipal Licensing and Standards, regulates animal welfare and well-being in Toronto;
- Animal Services does not issue permits for events with animals;
- If you are holding an event with animals, please consult with Event Support Supervisor, who will advise if a permit is required or not. CLICK HERE for Toronto Municipal Code Chapter 349, Animals

Section 3 (d): Adhesives

- Only gaffers tape, cable path tape or sidewalk chalk may be used for marking the square;
- NO duct, electrical, painters or masking tape is permitted;
- Event Support Supervisor must be informed when marking the square;
- Cleaning fees will be applied if adhesive residue remains following the event load out.

Section 3 (e): Balloons

- Helium-filled balloons are prohibited;
- Balloons for distribution to the public must be air-filled;
- Releasing balloons is prohibited.

Section 3 (f): Beauty Pageants

 Activities which degrade men or women through sexual stereotyping, or exploit the bodies of or contests men, women, boys or girls solely for the purpose of attracting attention, are not permitted;

back to content

back to content

back to content

back to content

Page 14 | 23

back to content

- ✓ Discrimination
- ✓ Contempt
- ✓ Hatred for any person on the basis of race
- ✓ Nationality or ethnic origin
- ✓ Citizenship
- ✓ Religion
- ✓ Age
- ✓ Sex
- ✓ Marital status
- ✓ Family status
- ✓ Sexual orientation
- ✓ Disability
- ✓ Political affiliation
- ✓ Economic status
- ✓ Level of literacy

Section 3 (g): Building Permit

back to content

- When erecting any structure, be it a temporary tent or stage a building permit may be required if your plans include:
 - ✓ Tents and Stages:
 - A tent greater than 60 m2;
 - A grouping of tents greater than 60 m2;
 - If attached to a building, or within 3m of another structure or property line;
- A building permit is not required where:
 - ✓ the aggregate area of all stage platforms is not more than 60 m² and there is no stage platform more than 3 m in height above adjacent ground level;
 - ✓ the aggregate area of all stage platforms is not more than 225 m² and there is no roof, wall or associated structure more than 5 m in height above adjacent ground level;
 - ✓ there is no associated structure that:
 - is more than 3 m in height above a stage platform or adjacent ground level,
 - is designed to carry a superimposed specified load in excess of 115 kg;
 would create a hazard to the public;

Contact Toronto Building to verify if a building permit is required for structures utilized within your event <u>CLICK HERE for Tents and Temporary Structures Permits</u>

Section 3 (h): Carnival Rides

 Carnival, amusement rides and inflatables are subject to approval by the Event Support Supervisor.

Section 3 (i): Cannabis/Smoking

- Keeping with the federal government's Cannabis Act and in accordance with this legislation, City of Toronto, divisions and agencies will not entertain permit request:
 - \checkmark to raise awareness;
 - ✓ educate the public about cannabis

<u>www.toronto.ca/nps</u>

back to content

- Like the City of Toronto Municipal Code 636 and former Municipal Code 237 bans smoking on City of Toronto Public Squares including Nathan Phillips Square.
- Tobacco Act, the Cannabis Act prohibits;
 - promotion by means of a testimonial or endorsement,
 false or misleading advertising,

 - ✓ sponsorship promotion,
 - ✓ lifestyle advertising (which evokes images of glamour, excitement and risk),
 - ✓ advertising appealing to young people
- The Act further bans all cannabis and related companies, whether they be:
 - ✓ producers.
 - ✓ distributors,
 - ✓ accessory providers (sponsoring persons, entities, events, activities or facilities) ✓ companies are banned from displaying their names;
- No permits will be issued to organizations/applicants/events that would be in violation of this Act. This information can also be found here CLICK HERE
- The smoking ban is in effect 24 hours/day, seven days a week.

Section 3 (j): Drones

The use of drones is forbidden on the Square.

Section 3 (k): Electrical Outlets Availability

- A limited number of 15 amp outlets are available within the Square;
- Additional power can be requested on the application form;
- All electrical requirements and plans must be submitted to the Event Support Supervisor, at least 10 weeks prior to the event for review;
- An Electrical Safety Authority inspection may be required, if so a copy of the application must be provided to the Event Support Supervisor. CLICK HERE for more information.

Section 3 (I): Filming

- All filming, photography and media-related requests, whether commercial, public or private, must go through an approval process;
- The production equipment must not block the access or egress routes of the square;
- Unattended tripods are trip hazards, therefore a staff MUST be designated at all times when filming;
- All cables must be enclosed in outdoor cable mats;
- Signage must be placed at conspicuous locations notifying the patrons that the event is being filmed;
- Accredited media is permitted to film on the square;
- A list of all media at the event should be provided to Event Support Supervisor;

Section 3 (m): Fund-Raising

www.toronto.ca/nps

- Selling items is permitted only in support of non-profit or charitable organizations;
- Samples or sketches of all proposed items must be submitted with your application;
- Selling or distributing items requires written authorization on the Permit and will be restricted to designated tables;
- Soliciting for donations is prohibited unless approved by City Council

back to content

back to content

back to content

back to content

Page 16 | 23

www.toronto.ca/nps

Section 3 (n): Gaming and Lottery Licenses

- A lottery licence from the Gaming Services Unit of the City Clerk's Office will be required if you want to hold a lottery at your event including bingo or raffles (i.e. elimination draw, 50/50 or stub draw);
- Gaming Services issues lottery licences to eligible charitable, religious or not-for-profit organizations;
- To obtain a lottery licence, please contact the Lottery Licences Office in the City Clerk's Office, (416) 392-7037. CLICK HERE for more information.

Section 3 (o): Music License Fees

- It is mandatory to pay the Music License fees.
- Once this fees is paid send the Proof of Payment to the Event Support Supervisor. Information about the Tariff Info Card: CLICK HERE
- Information about the Tariff Form: CLICK HERE Submit the fees directly to:

Marc Teghrarian, Licensing Agent - Business Development, marc.teghrarian@entandemlicensing.com Tel: 416-445-8700 Ext. 3443 Cell: 647-264-5558, Fax: 416-442-3829

Section 3 (p): Noise By-law

- Changes to the Noise-By Law came into effect on October 1, 2019;
- The Noise Bylaw CLICK HERE FOR THE Bylaw provides standards for noise in Toronto:
- This includes decibel limits and time restrictions for some types of noise.
- Noise Exemption Permits can be requested for events or activities that may be in contravention of the Noise Bylaw. CLICK HERE for the Noise Exemption Permit

Section 3 (q): Open Flame

Any form of open flame is prohibited, unless approved by City Council.

Section 3 (r): Plastic Water Bottles

- Distribution or the sales of bottled water is prohibited;
- As an alternative, a water trailer can be booked by the applicant.

Section 3 (s): Personal Protective Equipment (PPE)

- Nathan Phillips Square is considered a construction site if structures are being built on the square, stage and or reflecting pool;
- Every worker shall wear the following personal protective equipment at all times when on a project:
 - ✓ protective headwear (CSA certified, Class E);
 - ✓ protective footwear (CSA certified, Grade1);
 - ✓ high visibility safety apparel (day vs night) ;

back to content

- ✓ eye protection (when required) ;
- ✓ hearing protection (when required)
- ALL work must be completed within proper barricaded zones- all road cases, machinery and bodies working are to be within barricades at ALL TIMES!

Section 3 (t): Sale or Distribution of Literature, Merchandise & Publications

- All printed materials to be sold, distributed or displayed are subject to prior approval by Event Support Supervisor;
- Enclose samples or sketches of all proposed items with your Application;
- Selling or distributing items requires written authorization on the Permit and will be restricted to designated tables;
- Any materials, displays or speeches that is deemed inappropriate to any age group is prohibited.

Section 3 (u): Signage

- Sketches of all proposed signage must be sent to the Event Support Supervisor for approval prior to your event;
- No signs can be posted at any time on columns, building, walkways, or arches of City Hall;
- No signs of any kind are permitted in the Peace Garden;
- Limited approved signage is allowed on the stage and surrounding area;
- The display of any tobacco/cannabis company or product identification is strictly prohibited.

Section 3 (v): Theft/Loss of Items

- City of Toronto is not responsible for any stolen or misplaced items left on the property;
- For lost or stolen items contact City Hall Front Desk Security 416-392-7149



www.toronto.ca/nps



back to content

back to content

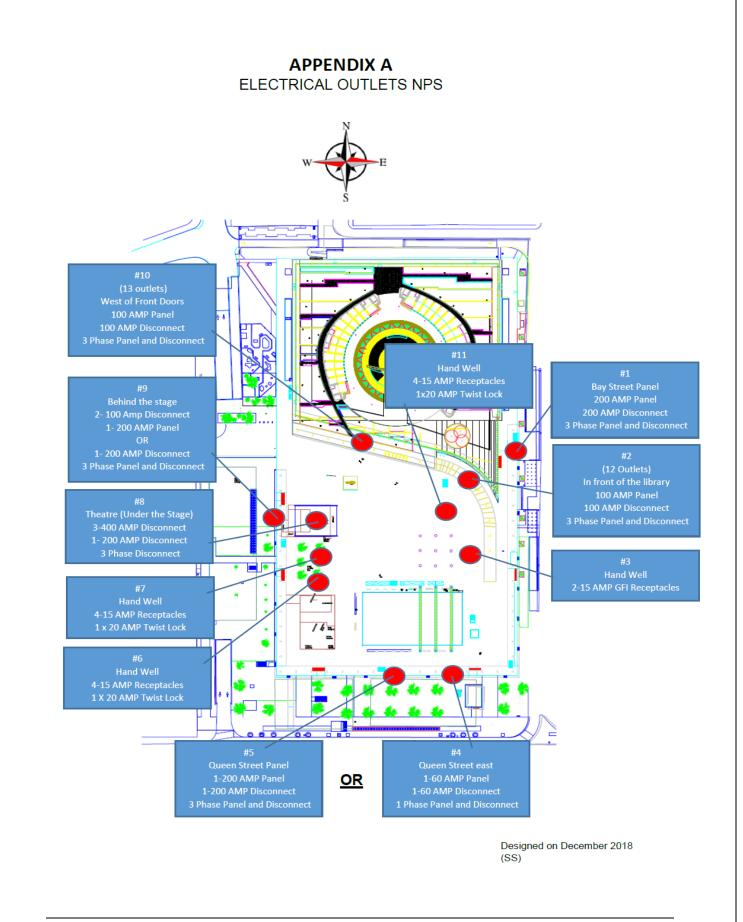
Section 4:

Electrical Safety Requirements



www.toronto.ca/nps

Page 19 | 23



www.toronto.ca/nps

Electrical Safety Authority (ESA) Requirements

(Kindly share this information with your electrical company provider.)

Ontario Electrical Safety Code

The Ontario Electrical Safety Code (OESC) (Rules 2-004 – Inspection & 44-100) requires a wiring notification permit from the Electrical Safety Authority (ESA) to be obtained when any temporary wiring distribution system is to be set up at Nathan Phillips Square.

The following is mandatory for an Electrical Safety Authority (ESA) Inspection:

- Application for the ESA inspection permit must be submitted by the event organizer/applicant of the event
- > The inspection must be booked a minimum 3 weeks before the event set up date
- > The inspection must be held prior to the start of the event
- This inspection is required for all types of disconnect switches, bare end tails or and cam locks

Inspections may be booked by contacting the ESA Customer Service Centre at 1-877-ESA SAFE or (877) 372-7233 or online at <u>www.esasafe.com</u>

Requirements for Bare End Tails

For all bare end tails, the stranded or solid wire must be contained in a ferrule (a ring or cap, typically a metal one) or copper tape so that there are no loose strands (see diagram below).



Bare End Tails

Size of cables for Nathan Phillips Square

The following are the cable sizes to be used for shows /events at Nathan Philips Square, for all tie ins into the available electrical panels.

- > 2 AWG for 100 Amp disconnect tie in.
- > 2/0 AWG for 200 amp disconnect tie in.
- ➤ 4/0 AWG for 400 amp disconnect tie in.

Please note: All cable sizes as mentioned above must be of the exact size and cannot be altered. Electrical equipment (powered speakers, audio racks, distribution panels, and cables) cannot be within 3 meters from the reflecting pool. No powered equipment can be tied to the reflecting pool through the GFCI (ground-fault circuit interrupter) breaker.

Requirements for Equipment & Operations

All electrical equipment (including cordsets) must by law, be approved by Electrical Safety Authority and must have one of the following markings on each equipment:

- > one of the accredited certification organizations; or,
- > special inspection (field approvals) under SPE1000; or,
- > shall have an approval label or certification mark affixed to the electrical equipment.

These certifications confirm to the user that the equipment is in compliance with Ontario regulations. (Refer to the OESC Rule 2-024; and Appendices D, E, F & L of this SPEC.)

All non-current carrying metallic parts of electrical equipment shall be bonded to ground as per the Ontario Electrical Safety Code (OESC) requirements. These items can include:

- > Any temporary stage or tower that is built at events.
- Scaffolds and other metallic structures used to support electrical equipment or power distribution.

In addition, care should be taken not to walk on or drive over electrical cables. All cables subject to vehicular or extensive personnel traffic shall be protected in an appropriate manner under outdoor cable mats.

Requirements for the use of generators

All generator installations involving single conductor cable and/or downstream overcurrent devices shall:

- > Be installed in accordance with the generators own regulations and guidelines
- > Have overcurrent protection on any ungrounded conductor; and
- Be grounded; and
- Be inspected by ESA prior to use

All portable generators shall:

- > Be installed in accordance with the Ontario Electrical Safety Code (OESC); and
- > Be rated at not more than 12 kW and 240 V; and
- > Not be required to be connected to a grounding electrode if:
 - ✓ The generator neutral is connected to the generator frame and marked "NEUTRAL BONDED TO FRAME"; and
 - The generator supplies only cord and plug connected equipment through receptacles mounted on the generator; and
 - ✓ The non-current carrying conductive parts of the generator and associated equipment and the grounding terminals of the output receptacles are bonded to the frame of the portable generator assembly use with the Ontario Electrical Safety Code (OESC)

Please Note: All equipment and work is also subject to the NPS Event Organizer/Applicant Manual requirements.

Document revised on Nov. 11, 2019

Thank you for choosing Nathan Phillips Square.



www.toronto.ca/nps

Page 23 | 23