STREETNEEDS ASSESSMENT



TOP 3 causes of homelessness:

Unable to pay rent







Unfit/unsafe housing



Estimated number of people experiencing homelessness in Toronto on April 21, 2021

Indoor 6605 Outdoor



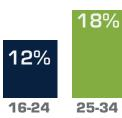


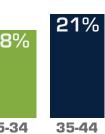
Total: 7347

People want permanent and affordable housing

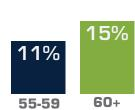


Average age of respondents









18%

have been in foster care

32%

first experienced homelessness as children/youth

Chronically homeless

Homeless for 6 months or more in past 1 year

77% total

87% outdoor

Indigenous people

15%

of respondents identify as First Nations, Inuit, Métis, or having Indigenous ancestry

23%

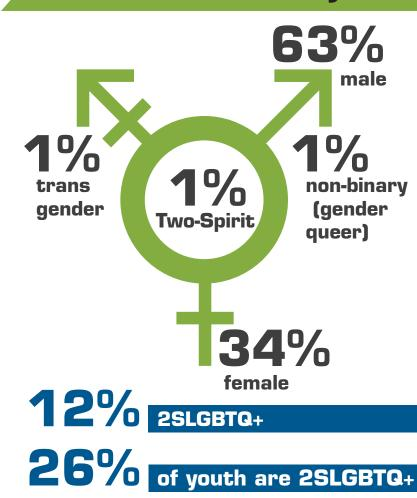
of outdoor respondents identify as Indigenous

Racialized groups

59% identified as members of racialized groups

identified as Black

Gender identity



The SNA is a point-in-time count and survey of people experiencing homelessness in Toronto

2500+

We spoke with 2,629 people experiencing homelessness staying outdoors, in City-administered sites (i.e. emergency/ transitional shelters, 24-hour respite sites, 24-hour women's drop-ins, Covid-19 response and recovery/isolation sites] and Violence Against Women shelters. Thank you to all involved in making the SNA a success.

For the full report of the Street Needs Assessment visit:

toronto.ca/housingresearch